



Revision Number: 1 Revision Date: 9.20.21

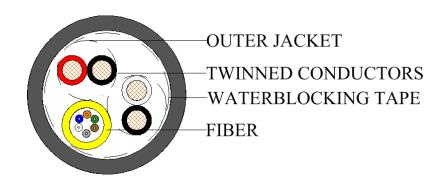


Belden Digital Electricity Cables are available in copper or copper/fiber hybrid constructions, and both are designed to efficiently and safely carry large amounts of power across long distances. Each feature twisted pairs for improved electrical performance, easy identification and quick installation. Copper cables feature anti-corrosion properties and improved longevity. Hybrid cables reduce stock (only one cable to manage) and labor costs with only one cable to pull for data and power.

Standards:

- ICEA S-120-742
- RoHS
- ANSI/TIA-568-C.3

Temperature Range				
	Plenum			
Operating	-40°C to +70°C -40°F to +158°F			
Storage	-40°C to +70°C -40°F to +158°F			
Installation	0^{0} C to $+60^{0}$ C 32^{0} F to $+140^{0}$ F			



Glass Type	Fiber Grade Code	Subunit Color	Operating Wavelength (nm)	Max Attenuation (dB/km)	Min. OFL Bandwidth (MHz-km)	Min. Laser Bandwidth (MHz-km)	1 Gigabit Ethernet Min. Link Length (meters)	10 Gigabit Ethernet Min. Link Length (meters)
OS2 - Single Mode	S	Yellow	1310/1550	0.5/0.5	-	-	5000/-	10,000/40,000
OM3 - 50/125 Multi- Mode	3	Aqua	850/1300	3.0/1.0	1500/500	2000/-	1000/550	300/-
OM4 - 50/125 Multi- Mode	4	Erika Violet	850/1300	3.0/1.0	3500/500	4700/-	1100/550	550/-





Revision Number: 1 Revision Date: 9.20.21

AWG Size	Pair Count	Fiber Count	Part Number Substitute (*) with fiber grade code	Nom. Jacket Dia. in (mm)	Weight lbs/1000ft (kg/km)	Max. Install Load lbs (N)	Max. Long Term Load lbs (N)	Maximum Mutual Capacitance (pF/ft)
16	2	2	DHWP162U*B02C	0.419 (10.6)	78 (116)	600 (2670)	180 (800)	30
16	4	2	DHWP164U*B02C	0.589 (15)	146 (217)	600 (2670)	180 (800)	30
16	8	2	DHWP168U*B02C	0.739 (18.8)	248 (369)	600 (2670)	180 (800)	30
18	2	2	DHWP182U*B02C	0.376 (9.6)	63 (94)	600 (2670)	180 (800)	30
18	4	2	DHWP184U*B02C	0.519 (13.2)	121 (180)	600 (2670)	180 (800)	30
18	8	2	DHWP188U*B02C	0.664 (16.9)	197 (293)	600 (2670)	180 (800)	30

AWG Size	Pair Count	Fiber Count	Part Number Substitute (*) with fiber grade code	Nom. Jacket Dia. in (mm)	Weight lbs/1000ft (kg/km)	Max. Install Load lbs (N)	Max. Long Term Load lbs (N)	Maximum Mutual Capacitance (pF/ft)
16	2	2	DHWP162U*B02B	0.419 (10.6)	75 (112)	600 (2670)	180 (800)	30
16	4	2	DHWP164U*B02B	0.589 (15)	143 (213)	600 (2670)	180 (800)	30
16	8	2	DHWP168U*B02B	0.739 (18.8)	245 (365)	600 (2670)	180 (800)	30
18	2	2	DHWP182U*B02B	0.376 (9.6)	60 (89)	600 (2670)	180 (800)	30
18	4	2	DHWP184U*B02B	0.519 (13.2)	118 (176)	600 (2670)	180 (800)	30
18	8	2	DHWP188U*B02B	0.664 (16.9)	194 (289)	600 (2670)	180 (800)	30





Revision Number: 1 Revision Date: 9.20.21

AWG Size	Pair Count	Fiber Count	Part Number Substitute (*) with fiber grade code	Nom. Jacket Dia. in (mm)	Weight lbs/1000ft (kg/km)	Max. Install Load lbs (N)	Max. Long Term Load lbs (N)	Maximum Mutual Capacitance (pF/ft)
16	2	2	DHWP162U*D02J	0.402 (10.2)	83 (124)	600 (2670)	180 (800)	30
16	2	6	DHWP162U*D06J	0.406 (10.3)	81 (121)	600 (2670)	180 (800)	30
16	2	12	DHWP162U*D12J	0.559 (14.2)	114 (170)	600 (2670)	180 (800)	30
16	4	2	DHWP164U*D02J	0.590 (15.0)	154 (229)	600 (2670)	180 (800)	30
16	4	6	DHWP164U*D06J	0.603 (15.3)	156 (232)	600 (2670)	180 (800)	30
16	4	12	DHWP164U*D12J	0.630 (16.0)	165 (246)	600 (2670)	180 (800)	30
16	8	2	DHWP168U*D02J	0.715 (18.2)	254 (378)	600 (2670)	180 (800)	30
16	8	6	DHWP168U*D06J	0.759 (19.3)	258 (384)	600 (2670)	180 (800)	30
16	8	12	DHWP168U*D12J	0.759 (19.3)	264 (393)	600 (2670)	180 (800)	30
18	2	2	DHWP182U*D02J	0.389 (9.9)	70 (104)	600 (2670)	180 (800)	30
18	2	6	DHWP182U*D06J	0.393 (10.0)	70 (104)	600 (2670)	180 (800)	30
18	2	12	DHWP182U*D12J	0.514 (13.1)	97 (144)	600 (2670)	180 (800)	30
18	4	2	DHWP184U*D02J	0.526 (13.4)	130 (193)	600 (2670)	180 (800)	30
18	4	6	DHWP184U*D06J	0.552 (14.0)	124 (185)	600 (2670)	180 (800)	30
18	4	12	DHWP184U*D12J	0.569 (14.5)	131 (195)	600 (2670)	180 (800)	30
18	8	2	DHWP188U*D02J	0.664 (16.9)	205 (305)	600 (2670)	180 (800)	30
18	8	6	DHWP188U*D06J	0.664 (16.9)	206 (307)	600 (2670)	180 (800)	30
18	8	12	DHWP188U*D12J	0.664 (16.9)	212 (315)	600 (2670)	180 (800)	30





Revision Number: 1 Revision Date: 9.20.21

AWG Size	Pair Count	Fiber Count	Part Number Substitute (*) with fiber grade code	Nom. Jacket Dia. in (mm)	Weight lbs/1000ft (kg/km)	Max. Install Load lbs (N)	Max. Long Term Load lbs (N)	Maximum Mutual Capacitance (pF/ft)
16	2	2	DHWP162U*B02C	0.441 (11.2)	74 (110)	600 (2670)	180 (800)	30
16	4	2	DHWP164U*B02C	0.591 (15.0)	141 (210)	600 (2670)	180 (800)	30
16	8	2	DHWP168U*B02C	0.741 (18.8)	243 (361)	600 (2670)	180 (800)	30
18	2	2	DHWP182U*B02C	0.414 (10.5)	59 (87)	600 (2670)	180 (800)	30
18	4	2	DHWP184U*B02C	0.557 (14.1)	115 (172)	600 (2670)	180 (800)	30
18	8	2	DHWP188U*B02C	0.702 (17.8)	190 (283)	600 (2670)	180 (800)	30

AWG Size	Pair Count	Fiber Count	Part Number Substitute (*) with fiber grade code	Nom. Jacket Dia. in (mm)	Weight lbs/1000ft (kg/km)	Max. Install Load lbs (N)	Max. Long Term Load lbs (N)	Maximum Mutual Capacitance (pF/ft)
16	2	2	DHWP162U*B02B	0.441 (11.2)	68 (101)	600 (2670)	180 (800)	30
16	4	2	DHWP164U*B02B	0.591 (15.0)	135 (201)	600 (2670)	180 (800)	30
16	8	2	DHWP168U*B02B	0.741 (18.8)	237 (353)	600 (2670)	180 (800)	30
18	2	2	DHWP182U*B02B	0.414 (10.5)	53 (79)	600 (2670)	180 (800)	30
18	4	2	DHWP184U*B02B	0.557 (14.1)	109 (162)	600 (2670)	180 (800)	30
18	8	2	DHWP188U*B02B	0.702 (17.8)	184 (274)	600 (2670)	180 (800)	30





Revision Number: 1 Revision Date: 9.20.21

AWG Size	Pair Count	Fiber Count	Part Number Substitute (*) with fiber grade code	Nom. Jacket Dia. in (mm)	Weight lbs/1000ft (kg/km)	Max. Install Load lbs (N)	Max. Long Term Load lbs (N)	Maximum Mutual Capacitance (pF/ft)
16	2	2	DHWL162U*D02J	0.440 (11.2)	83 (123)	600 (2670)	180 (800)	30
16	2	6	DHWL162U*D06J	0.444 (11.3)	85 (126)	600 (2670)	180 (800)	30
16	2	12	DHWL162U*D12J	0.597 (15.2)	112 (166)	600 (2670)	180 (800)	30
16	4	2	DHWL164U*D02J	0.628 (16.0)	149 (222)	600 (2670)	180 (800)	30
16	4	6	DHWL164U*D06J	0.641 (16.3)	155 (230)	600 (2670)	180 (800)	30
16	4	12	DHWL164U*D12J	0.668 (17.0)	163 (242)	600 (2670)	180 (800)	30
16	8	2	DHWL168U*D02J	0.753 (19.1)	249 (371)	600 (2670)	180 (800)	30
16	8	6	DHWL168U*D06J	0.797 (20.2)	257 (382)	600 (2670)	180 (800)	30
16	8	12	DHWL168U*D12J	0.797 (20.2)	262 (389)	600 (2670)	180 (800)	30
18	2	2	DHWL182U*D02J	0.427 (10.8)	69 (103)	600 (2670)	180 (800)	30
18	2	6	DHWL182U*D06J	0.431 (10.9)	73 (109)	600 (2670)	180 (800)	30
18	2	12	DHWL182U*D12J	0.552 (14.0)	95 (141)	600 (2670)	180 (800)	30
18	4	2	DHWL184U*D02J	0.564 (14.3)	125 (186)	600 (2670)	180 (800)	30
18	4	6	DHWL184U*D06J	0.590 (15.0)	122 (182)	600 (2670)	180 (800)	30
18	4	12	DHWL184U*D12J	0.607 (15.4)	128 (191)	600 (2670)	180 (800)	30
18	8	2	DHWL188U*D02J	0.702 (17.8)	199 (296)	600 (2670)	180 (800)	30
18	8	6	DHWL188U*D06J	0.702 (17.8)	204 (303)	600 (2670)	180 (800)	30
18	8	12	DHWL188U*D12J	0.702 (17.8)	209 (311)	600 (2670)	180 (800)	30

Fixed Letter Series







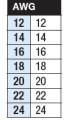
Application				
- 1	Indoor			
D	Indoor/Outdoor			
W	Waterblocked- Indoor/Outdoor			

2. Choose Rating/Type



Rating/Type					
Indo		12			
P Plenum			14		
			16		
Indoor/Outdoor or Waterblocked			18		
N	General Purpose/ Wet Locations		20		
			22		
Indoor/Outdoor					
L	LSZH				

3. Choose Gauge Size

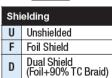


4. Choose Pair Count



Pai	Pair Count 1				
2	2 Pairs				
4	4 Pairs				
8	8 Pairs				
10	10 Pairs				

5. Choose Shielding



^{1.} Up to 10-pair for Indoor Plenum and 24-pair for Indoor/Outdoor and Waterblocked

^{*} Plenum default jacket color is Apple Green. Indoor/Outdoor and Waterblocked default jacket color is black. Default reel size is 2000 ft. Other colors and lengths available upon request.