



Reliable, Scalable, End-to-End Networking Solutions



Be certain. Belden. Our End-to-End Expertise. Your End-to-End Solution.







# IBDN Fiber Connectivity Solutions

#### Belden Fiber Systems Provide Reliable, End-to-End Networking Performance

Belden understands that cabling is the core foundation of every network — its ability to provide high performance, reliable transmission is essential for carrying out day-to-day business operations. From critical data center links that connect network switches and servers, to horizontal and backbone links that deliver voice, data and video for a wide range of networking, communications, audio-visual, security and building management applications, Belden has the end-to-end fiber cabling system to meet your current networking challenges while providing the bandwidth and scalability for the needs of the future.







# Fiber Express® Systems

The System that
Reduce Complexity and
Increase Flexibility.



#### **Reduce Complexity and Increase Flexibility**

Involved in the development of optical fiber components for over 40 years, Belden is a leading supplier of high-quality, cost-effective optical fiber cabling systems. The Fiber Express (FX) Systems are the culmination of Belden's experience and expertise in a variety of applications, including data centers, premise and campus network backbone infrastructures, fiber-to-the-desk (FTTD) applications, and horizontal and centralized cabling systems. Guaranteed to meet or exceed all applicable TIA/EIA, ISO/IEC and IEEE standards, each end-to-end FX System is designed to offer reduced complexity, increased flexibility, and rapid installation.

LEED Point documents are available on several products, see specific product pages for LEED document retrieval instructions.





# Table of Contents

IBDN Fiber Connectivity Solutions	Page
Markets	6
Applications	7
A Complete Approach to Fiber Optic Cabling	8-9
■ FiberExpress® Systems	
Fiber <i>Express</i> ® System	12
FX® UHD & FX®@EASE Systems	13
FiberExpress®@EASE Patch Panel Systems	14-19
FiberExpress® Patch Panel Systems – FX UHD Housings and Shelves	20-21
Fiber Express® Cassettes	22-25
Fiber <i>Express</i> ® Frames	26-27
Fiber <i>Express</i> ® Enterprise Closet X (ECX)	28-29
Fiber Cable Assemblies	
FX@E LSZH Rated Assemblies	32-39
LSZH Patch Cords	32–33
LSZH Pigtail and Patch Cord Configurators	34-35
LSZH Trunk Assemblies	36-37
LSZH Trunk Assemblies Configurators  FX CMR/CMP Rated Assemblies	38–39 <b>40–45</b>
CMR/CMP Patch Cords	
CMR/CMP Patch Cords and Cable Assemblies Configurators	40-41 42-43
CMR/CMP Trunk Assemblies	44–45
SFP+ Active Optical Cable/Transceiver	46-47
■ Workstation	
Fiber Express® Workstation Connectivity	50-55
FX Multi Box (M-Box), MDVO Multimedia Outlet Box and Multi-User Outlet Box	50-51
KeyConnect Square Faceplates	52-53
KeyConnect & MDVO Fiber Adapter Modules FX Secure/Keyed LC System	54 55
Fiber Express® Field Termination	<b>56–57</b>
FX Brilliance Universal Connectors	56
FX Brilliance Universal Installation Kits and Accessories	57
Fiber Express® Fusion Splice-on Connectors	58-59
■ Wall Mount Systems	
Fiber <i>Express</i> ® Wall Mount Systems	62-63
FX UHD Wall Mount	62-63
FX Ultra Wall Mount and Accessories	63-63
Fiber <i>Express</i> ® In-Build Systems	64-65
In-Build Wall-Box	64–65
Uptical Fiber Cables	
Belden Optical Fiber Cables	68
Fiber Types	69
Universal Central Loose Tube Cable with Rodent Protection, Single Jacket	70-71
Universal Mini-Breakout	72-73
Belden Warranties and Certification	74-75





We are a leading company serving a multitude of industries with a strong focus on selected markets.





# Markets

The use of multiple infrastructures within the enterprise, comprised of components from any number of infrastructure vendors and installers, adds undue complexity to the buying and specifying process, as well as to the updating and management of the infrastructure.

Adding to this complexity is the fact that most infrastructure vendors are unable to provide both high-value legacy cabling solutions for autonomous systems and high-performance IP-based solutions. Unlike any other infrastructure vendor, Belden tackles these problems by taking a universal approach to the enterprise – resolving every signal transmission need with IP- and legacy-based solutions that enable a smooth migration to convergence. Our high-bandwidth, high-density copper connectivity solutions provide solutions for a diverse set of markets including:

#### **Local Area Networks**

Full compliment of innovative and highly reliable infrastructure solutions to support all LAN applications from building entrance to desktop.

#### **Data Center**

Consultative design of custom infrastructure solutions for optimal turn-up time, agility, reliability and Total Cost of Ownership.

#### **Key Markets**

- Data Hosting
- Healthcare
- Education
- Financial
- Government







# **Applications**



#### **Industry's Most Extensive Enterprise Connectivity Portfolio**

#### **Fiber Cable & Connectivity**

- Backbone, campus, in-building and Fiber to the Desk
- Quick Deploy Pre-Term Systems
- Industry Leading Low-Loss Connectivity





#### **Infrastructure Solutions**

- Racks & Enclosures
- Rack Power Distribution
- Air Flow and Climate Monitoring
- Cable Management Accessories



#### **Copper Cable & Connectivity**

- Category systems for LAN and Data Center
- · Access Control Cabling
- Building Automation & Control



#### **Data Center Ready Solutions**

- Customization & Design services
- Pre-configured and pre-installed
   Cable Management and Connectivity options





Five different levels of Belden IBDN FiberExpress Systems are offered to meet customers' specific needs.

# A Complete Approach to Fiber Optic Cabling

With the IBDN Fiber Express Systems, Belden takes a complete approach to fiber optic cabling. Uniquely positioned to support everything from legacy fiber systems and current backbone and data center fiber links, to future high-speed fiber transmission and long-reach fiber applications, Belden IBDN Fiber Express Systems are available in five different levels to meet specific customer needs. Each Fiber Express System is available with a wide range of components including:

- Pre-Terminated and Field-Terminated Systems
- Field-installable connectors
- Ultra high-density and standard patch panels and fiber management systems
- · Patch cords, pigtails and pre-terminated multi-fiber cable assemblies
- · Modular faceplates, modules and adapters
- · Customizable hybrid cables, assemblies and housings
- Indoor and outdoor tight buffer and loose-tube distribution and trunk cables
- Interlock armor, direct burial and ruggedized cables for industrial environments







Belden FX Systems are available in a variety of performance levels to meet the value and price point for a wide variety of applications. Each system is uniquely color-coded for easy identification in the field.

#### The following is a recap of the five Belden FX Systems that are offered today:

Belden System	FX 0M1	FX OM2	FX OM3	FX OM4	FX SM A1
Standard	OM1 - 62.5 µm Multimode Non-Bend Insensitive TIA-492AAAA ANSI/TIA-568-D.3 ISO/IEC 11801	Multimode Multimode Multimode  Non-Bend Insensitive Bend Insensitive TIA-492AAAA TIA-492AAAB TIA-492AAAC ANSI/TIA-568-D.3 ANSI/TIA-568-D.3 ANSI/TIA-568-D.3		OM4 - 50 µm Multimode Bend Insensitive TIA-492AAAD ANSI/TIA-568-D.3 ISO/IEC 11801	OS2 - 9 µm Singlemode Bend Insensitive TIA-492CAAB ANSI/TIA-568-D.3 ISO/IEC 11801 ITU G.657.A1
Ethernet Applications	Legacy 1G up to 275 m	Not Recommended for New Designs	1G up to 550 m 10G up to 300m 40G/100G up to 100m	10G up to 400 m 40G/100G up to 150 m	10G up to 30/40 km 40G/100G up to 10/40 km
Fibre Channel Applications	Legacy 1G up to 300 m	Not Recommended for New Designs	4G up to 380 m 8G up to 300 m 16G up to 100 m	16G up to 125 m	4/8/16G up to 10 km
Fiber Cable Assemblies Jacket Color	Orange	Orange	Aqua	Erika Violet Aqua (optional)*	Yellow
Connector and Adaptor Color	Beige	Black	Aqua	Erika Violet Aqua (optional)*	Blue Green (APC)
Pre-Term Connector Loss	MPO-12 0.5 dB LC/SC/ST 0.25dB			MPO-12 0.2 dB LC/SC/ST 0.15dB	MPO-12 0.75 dB LC/SC/ST 0.35dB
Fiber Cable Loss	Tight Buffer (900 μm) 3.5 dB @ 850 nm 1.2 dB @ 1300 nm Enterprise Loose Tube (250 μm) 3.5 dB @ 850 nm 1.2 dB @ 1300nm 1.2 dB @ 1300nm 1.2 dB @ 1300nm 1.2 dB @ 1300nm		Tight Buffer (900 μm) 3.25 dB @ 850 nm 1.2 dB @ 1300 nm Enterprise Loose Tube (250 μm) 3.25 dB @ 850 nm 1.0 dB @ 1300nm	Tight Buffer (900 μm) 3.0 dB @ 850 nm 1.0 dB @ 1300 nm Enterprise Loose Tube (250 μm) 3.0 dB @ 850 nm 1.0 dB @ 1300nm	Tight Buffer (900 µm) 0.5 dB @ 1310nm 0.5 dB @ 1550 nm Enterprise Loose Tube (250 µm) 0.5 dB @ 1310nm 0.5 dB @ 1550 nm
Min. EMB (MHz·km)	N/A	N/A N/A 2000 @ 850 nm 4700 @ 8		4700 @ 850 nm	N/A
Min. OFL Bandwidth (MHz·km)	200 @ 850 nm 500 @ 1300 nm	500 @ 850 nm 500 @1300 nm	1500 @ 850 nm 500 @1300 nm	3500 @ 850 nm 500 @1300 nm	N/A

<sup>\*</sup> Belden Standard OM4 products use Erika Violet cable with Erika Violet connectors. Aqua OM4 cable and connectors are available as Tailored products by selecting OM4 fiber with the Aqua color code. Other combinations of fiber type and color will continue to use the default connector colors with the specified cable jacket color.




Our End-to-End Expertise. Your End-to-End Solution.



# FiberExpress® Systems

# Section Table of Contents

12
13
14–19
20-21
22-25
26-27
28-29







# Fiber Express® System

#### **Rack-Mount Fiber Connectivity System**

The elegantly simple solution for incorporating flexibility, manageability and scalability into high-density fiber channels.

#### **Faster**

- Faster field-termination with sliding, tilting drawers
- · Faster pre-term installation with fixed shelves and cassettes
- · Faster MACs with fewer components

#### **Easier**

- Easier installation with tool-less removable drawers and lighter weight
- Easier port identification with clear visible labeling
- Easier configuration with LC, SC, ST and MPO modules

#### **Better**

- · Better fiber protection with covered patch cord tray
- Better density with up to 72 LC Duplex ports per 1U
- Better visibility with Titanium finish options





With the same look and feel, the cost effective FX UHD Shelf and the feature-rich FX UHD Housing can be mixed and matched to create unique Half Pre-Term systems that provide field termination benefits like exact cable length, the ability to fit in smaller conduits, and rapid cost-effective installation of pre-term solutions.

Termination Type	Feature-Rich FX UHD Housing	Entry-Level FX UHD Shelf				
Pre-Term Assemblies						
MPO Trunks	<b>✓</b>	<b>✓</b>				
Jacketed Fan-Out	<b>✓</b>	<b>V</b>				
900 µm Fan-Out	<b>✓</b>	X				
Field Termination						
Pig-Tail w/Splicing	<b>V</b>	X				
900 µm Connectorization (ie. FX Brilliance)	V	X				
Jacketed Connectorization	<b>V</b>	<b>V</b>				



# FX® UHD & FX®@EASE Systems

- Easy configuration for a variety of applications with LC, SC, ST and MPO modules and better density with up to 72 LC Duplex or MPO ports per 1U
- Faster installation with lighter weight, tool-less removable drawers and overall fewer components
- Superior access, fiber protection and port identification with sliding, tilting drawers, covered patch cord tray and clear visible labeling

With support for both legacy ST and SC and modern LC and MPO applications, the FX UHD offers cost effective migration from current 1G and 10G to 40G and 100G applications with only a simple cassette or adapter frame change – and it includes all the installation and management features needed to maintain maximum uptime.

The FX UHD System provides superior port access and protection with up to double the density of comparable units for a 50% space reduction. The intuitive, modular design of the system also means fewer components and a single system to support a variety of port counts and configurations.

**Applications** 

Ideal for fast, reliable, low-cost installations with maximum efficiency, capacity and uptime, the FX UHD System is designed for rapid deployment of high-density fiber interconnects and cross connects at active equipment in data centers, SAN environments and LANs.

Whether in a top of rack, end of row or centralized environment, the system's modular design accommodates high-performance, low-loss fiber architectures with superior flexibility and reconfigurable components to support current 1G and 10G applications and easy migration to future 40G and 100G applications. Using low-loss pre-terminated cassettes and assemblies with the FX UHD System also supports the use of zone distribution areas (ZDAs) that enable pre-cabling the core switch to the row and then rapid deployment down the row as more capacity is needed.

The system's reduced physical footprint offers additional mounting options in both Data Centers and LANs – in shallow racks and cabinets, vertical mounting configurations, and even floor and ceiling boxes. Using Belden KeyConnect frames with modular inserts, the FX UHD System makes it possible to combine fiber, copper and multimedia connectivity in mixed media environments – all in the same rack unit of space.

The ultra high-density rack-mount fiber connectivity system from Belden® that offers an elegantly simple solution for incorporating flexibility, manageability and scalability into high-density fiber channels.

The FX UHD System includes a wide range of pre-terminated cassettes and field-terminated frames to support virtually any high-density fiber connectivity need while offering cost effective migration from current 10G to 40 and 100G applications.

#### **Features**

- Support for both pre-term installation and field termination
- Better density with up to 72 LC Duplex or MPO ports per 1U
- Adaptable for present and future needs with LC, SC, ST and MPO modules
- 1U, 2U, and 4U configurations and 19" and 23" rack mount options
- Superior cable management and port access with sliding, tilting drawers
- Efficient one-person installation with tool-less removable drawers and lighter weight (4U FX UHD weighs just 2.4 kg)
- Titanium finish option for better visibility, reduced lighting needs and contrast against white cabinets
- Sleek front faceplate for easy shelf identification and clear visible labeling for easy port identification
- Better fiber protection with covered patch cord tray



# Fiber Express® @ EASE Patch Panel Systems

## Solutions for Quicker and Easier Future Proof Fiber Management through Intelligent Readiness

The new Fiber Express @EASE panel is designed and manufactured high quality you expect from Belden with space saving technology to offer improved installation times and a faster Return on Investment (RoI) via:

- Simple 1u footprint
- · Easier in-rack management
- · Pre-loaded adapters ready for installation
- Splice tray including

#### FO Panels:

- 48-port termination/splice panel set (with 24x duplex LC or SC in OS2, OM3 or OM4, including splicing cassette and pigtail set)
- 48-port MPO panel set (with 24x duplex LC or SC in OS2, OM3 or OM4, including MPO/LC or MPO/SC assembly set)





# Our End-to-End Expertise. Your End-to-End Solution.



#### FiberExpress@EASE Panels

Part Number
PPLSMPOR
PPSSMPOR
PPLAMPOR
PPSAMPOR
PPL3MPOR
PPS3MPOR
PPL4MPOR
PPS4MP0R
PPLSMPOR-ALT
PPSSMPOR-ALT
PPLAMPOR-ALT
PPSAMPOR-ALT
PPL3MPOR-ALT
PPS3MPOR-ALT
PPL4MPOR-ALT
PPS4MPOR-ALT

Fiber Connectivity Term/Splice Patch Panels	Part Number
PatchPro 48-port LC/UPC-DX OS2 iPLM Ready Term/Splice Panel Set	PPLSTSR
PatchPro 48-port SC/UPC-DX OS2 iPLM Ready Term/Splice Panel Set	PPSSTSR
PatchPro 48-port LC/APC-DX OS2 iPLM Ready Term/Splice Panel Set	PPLATSR
PatchPro 48-port SC/APC-DX OS2 iPLM Ready Term/Splice Panel Set	PPSATSR
PatchPro 48-port LC OM3 iPLM Ready Term/Splice Panel Set	PPL3TSR
PatchPro 48-port SC 0M3 iPLM Ready Term/Splice Panel Set	PPS3TSR
PatchPro 48-port LC OM4 iPLM Ready Term/Splice Panel Set	PPL4TSR
PatchPro 48-port SC 0M4 iPLM Ready Term/Splice Panel Set	PPS4TSR

Includes all Connectivity, without RFID & Hardware Add -H for half loaded panels after the part number(half loaded panels will come with 24 pigtails)








# Fiber Express® @ EASE Patch Panel Systems

#### **Fiber Solutions for Even Faster Performance**

In today's information-intensive world, optical fiber networks are increasingly being used to support mission-critical data transmissions in financial and government institutions, large enterprises, educational and healthcare facilities across the globe.

Belden fiber solutions meet or exceed all applicable TIA/EIA, ISO/IEC and IEEE standards and offer:

- High bandwidth and transmission speed
- The potential for network growth
- Extended reach distance
- Fault tolerance
- Greater data security
- · Support for Gigabit and multi-Gigabit protocols and networked applications
- Reduced design complexities
- Quick installation
- Increased flexibility



## Our End-to-End Expertise. Your End-to-End Solution.



#### FiberExpress@EASE Panels

Description	Part Number
19" 1U OM2, 24-port, ST Simplex, Term/Splice Panel	NN01406.MM24
19" 1U OM3, 24-port, ST Simplex, Term/Splice Panel	NN01406.3M24
19" 1U OS2, 24-port, ST Simplex, Term/Splice Panel	NN01406.SM24
19" 1U OM2, 24-port, FC Simplex, Term/Splice Panel	NN01407.MM24
19" 1U OM3, 24-port, FC Simplex, Term/Splice Panel	NN01407.3M24
19" 1U OS2, 24-port, FC Simplex, Term/Splice Panel	NN01407.SM24

Configuration for half loaded pigtails	Part Number
19" 1U 0M2, 24-port, ST Simplex, Term/Splice Panel	NN01406.MM12
19" 1U OM3, 24-port, ST Simplex, Term/Splice Panel	NN01406.3M12
19" 1U OS2, 24-port, ST Simplex, Term/Splice Panel	NN01406.SM12
19" 1U OM2, 24-port, FC Simplex, Term/Splice Panel	NN01407.MM12
19" 1U OM3, 24-port, FC Simplex, Term/Splice Panel	NN01407.3M12
19" 1U OS2, 24-port, FC Simplex, Term/Splice Panel	NN01407.SM12







# FiberExpress®@EASE Patch Panel Systems

#### **The KeyConnect Patch Panel Series:**

- Includes the unique AngleFlex Patch Panel available in 24-port/1U and 48-port/2U configurations. Patent-pending removable angled inserts provide intuitive left, right or bi-directional patch cord routing and more efficient switch connection. Angled inserts eliminate the need for horizontal cable management, for a 27% space savings per rack.
- The Flex Patch Panel series is available in 24-port/1U and 48-port/2U configurations, and is designed to be populated using Category Modular Jacks, Fiber Adapters or Multimedia Modules.

#### **Physical and Mechanical Characteristics**

- Multimode LC module: beige and aqua adapters with phosphor bronze sleeve
- Single-mode LC module: blue adapter with ceramic sleeve
- ST Compatible MM/SM: metal adapter with ceramic sleeve
- Materials: Fire-retardant plastic UL94V-0
- · Colors: Almond, electrical white and black

#### **Packaging**

- · KeyConnect Modular Jacks Individually packaged
- KeyConnect Multimedia Modules 10 units in a clear plastic bag







Patch Panel, 2U, 48-port, Black

### Our End-to-End Expertise. Your End-to-End Solution.



#### FiberExpress@EASE Panels

Description	Part Number
AngleFlex Patch Panel, 1U, 24-port, Black	AX103248
AngleFlex Patch Panel, 2U, 48-port, Black	AX103249

Description		Part Number			
Description	Almond	Electr. White	Black		
KeyConnect Multimedia Modules	•				
Multimedia Modules, Copper					
3.5 mm Audio Coupler, F/F, Gold	AX105334-AL	AX105334-EW	AX105334-BK		
3.5 mm Audio Coupler, F/Solder, Gold	AX105335-AL	AX105335-EW	AX105335-BK		
S-video Coupler, F/F	AX105336-AL	AX105336-EW	AX105336-BK		
RCA Gold-plated Coupler, F/F, Red	AX105337-AL	AX105337-EW	AX105337-BK		
RCA Gold-plated Coupler, F/F, White	AX105338-AL	AX105338-EW	AX105338-BK		
RCA Gold-plated Coupler, F/F, Yellow	AX105339-AL	AX105339-EW	AX105339-BK		
RCA Gold-plated Coupler, F/F, Green	AX105340-AL	AX105340-EW	AX105340-BK		
RCA Gold-plated Coupler, F/F, Blue	AX105341-AL	AX105341-EW	AX105341-BK		
Video F Coax 3GHz, Recess, Gold-Plated	AX105346-AL	AX105346-EW	AX105346-BK		
Video F Coax, Recessed	AX102903	AX102904	AX102905		
Video F Coax, Flush	AX102906	AX102907	AX102908		
Video BNC Coax, Flush	AX104573	AX104575	AX104574		
USB 3.0 Coupler, A to A	AX105342-AL	AX105342-EW	AX105342-BK		
USB 2.0 Coupler, B to B	AX105344-AL	AX105344-EW	AX105344-BK		
HDMI Coupler (Version 1.4)	AX105345-AL	AX105345-EW	AX105345-BK		
Multimedia Modules, Fiber					
LC Duplex OM3 (Aqua Adapter)	AX104937	AX104938	AX104939		
LC Duplex OM4 (Erika Violet Adapter)	AX105641-AL	AX105641-EW	AX105641-BK		
LC Duplex SM (Blue Adapter)	AX102419	AX102420	AX102421		
LC Duplex SM/APC (Green Adapter)	AX105642-AL	AX105642-EW	AX105642-BK		
SC Duplex OM3 (Aqua Adapter)	AX105643-AL	AX105643-EW	AX105643-BK		
SC Duplex SM (Blue Adapter)	AX102686	AX102687	AX102688		
SC Duplex SM/APC (Green Adapter)	AX105374-AL	AX105374-EW	AX105374-BK		











Top: AX104681, FX Ultra HD 1U Patch Panel Housing Bottom: AX104683, FX UHD 4U Patch Panel Housing (shown loaded)



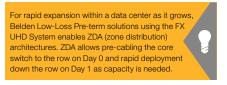
### FX UHD Patch Panel 1U with Mounted Splice Housing Kit (AX104684)



Top: AX105164, FX UHD 1U Patch Panel Standard Shelf Bottom: AX105167, FX UHD 4U Patch Panel Recessed Shelf (shown loaded)



Left: FXFUBRSHM, FX UHD Single Cassette Holder with Magnetic Attachment Right: FXFUBRDHM FX UHD Double Cassette Holder with Magnetic Attachment (Bottom)



# Fiber Express® Patch Panel Systems

#### **FX UHD Housings and Shelves**

Elegantly simple yet uncompromisingly flexible. Ultra high-density rack-mount fiber connectivity system, crafted for effortless installation and maintenance.

#### **Faster**

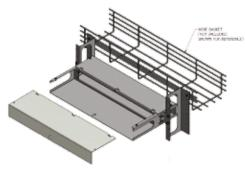
- Faster field-termination with high-accessibility sliding and tilting drawers
- Faster pre-term installation with simple fixed shelves and cassettes

#### **Easier**

- · Easier installation with tool-less removable drawers and lightweight housings
- Easier port identification with clear visible labeling
- Easier to configure with flexible port count LC, SC, ST and MPO modules

#### Better

- Better fiber protection with covered patch cord tray
- Better high density offering with 18-port modules for up to 72 LC Duplex ports per 1U
- · Better visibility with light colored Titanium finish

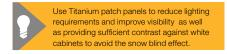


XPE-S0003, FX UHD Basket Hanger for 1U FX UHD Patch Panel Housings and Shelves



AX105700, FX UHD Fiber Management Spool Kit





#### **Optimizes Space in Mixed Media Environments**

Belden KeyConnect frames with modular inserts makes it possible to combine fiber, copper and multimedia connectivity – all in the same rack unit of space with in any member of the FX UHD family.





#### **FX UHD Housings**

Feature-rich housings are fully enclosed to provide protection for exposed 250  $\mu m$  and  $900\,\mu m$  fibers coupled with sliding and tilting drawers to speed up and simplify installation and maintenance.

Description	Number of	Total LC Duplex/ MPO Ports using	Total LC Duplex/ MPO Ports using	Belden Part Number	
Description	Module Bays	FX Ultra Frames and Cassettes	FX UHD Frames and Cassettes	Titanium	
1U Housing with Front and Rear Cable Tray	4	48	72	AX104681	
2U Housing with Front and Rear Cable Tray	8	96	144	AX104682	
4U Housing with Front and Rear Cable Tray	16	192	288	AX104683	
Optional 1U Splice Housing Kit, 144 splices (add up to 4 on the 4U Housing) <sup>1</sup>	N/A	N/A	N/A	AX104684	
Optional Patch Cord Tray Cover, 19"2	N/A	N/A	N/A	AX105162	

Up to 4 splice housing kits can be added to 4U housings. Splice housing kits are only compatible with standard 19" rack mount housings.
 Use with 1U or 4U housings to protect the contents of the topmost patch cord tray.

#### **FX UHD Shelves, Single Cassette Holder**

Entry-level cost effective solutions for pre-terminated systems.

Description	Number of	Total LC Duplex/ MPO Ports using	Total LC Duplex/ MPO Ports using	Belden Part Number Titanium	
Description	Module Bays	FX Ultra Frames and Cassettes	FX UHD Frames and Cassettes		
1U FX UHD Bezel	4	48	72	AX105813	
1U Standard Fixed Shelf	4	48	72	AX105164	
1U Recessed Fixed Shelf	4	48	72	AX105165	
4U Standard Fixed Shelf	10	120	180	AX105166	
4U Recessed Fixed Shelf	10	120	180	AX105167	
FX UHD Single & Double Cassette Holders			Magnetic	Non-Magnetic	
Single Cassette Holder (Black Finish)	1	18	12	FXFUBRSHM	FXFUBRSHM
Double Cassette Holder (Black Finish)	1	36	24	FXFUBRDHM	FXFUBRDHS

#### **Standard FX Ultra KeyConnect Frames**

Patch Ports	Description	Belden Part Number
6	FX Ultra KeyConnect Frame 6-Port	FFZH06KC
8	FX Ultra KeyConnect Frame 8-Port	FFZH08KC

#### **Standard FX UHD Accessories**

Description	Belden Part Number
FX UHD Blank Plate	FFZH00BB
FX UHD Patch Cord Release Tool	AX104685
FX Ultra LC Duplex Color-coded Icon Kit	AX104572
FX UHD Fiber Management Spool kit, includes base plates and eight spool segments	AX105700
1U Rackmount Enclosure for Cable Tray Mounting	XPE-S0003







FCSH18LDMF. FX UHD Cassette, OS2, 18 Ports, MPO-12 (female), LC Duplex, Type-A, Blue Adapters



FC3U12LDMF1A, FX Ultra Cassette, OM3, 12 Ports, MPO-12 (female), LC Duplex,



FC3H12LDFS, FX UHD Splice Cassette, OM3, 12 Ports, LC duplex, Aqua Adapters



# Fiber Express® Cassettes

#### **FX UHD and FX Ultra Cassettes**

Featuring the highest density at 72 LC Duplex or MPO ports per 19" rack unit FX UHD family is the ideal choice for high-port count applications such as in the data center.

Unique 1" pull-out feature of the FX Ultra family provides a medium density solution with a superior ease of use for day-to-day MAC (moves, adds and changes) within the Enterprise or cross-connect within the data center.



Pair a Type-A and Type-A ALT on Type-B MPO Trunk to ensure correct port number and to provide simple upgrade path to SR4 (40G/100G) protocols



Use manageable density FX Ultra modules in dynamic patching environments where ease of access and use and speed are critical Use FX UHD modules in static patching environments were density is the critical factor.



Use Angled cassettes for MoR or EoR (Middle or End of Row) when combining with Belden AngleFlex copper patch panels to achieve a clean uniform appearance.



#### Tailored FX UHD and FX Ultra Cassettes (Base12)

#### Building a SmartPart Number

Fixed Letter Series



1 Chanse Fiber Type

Fiber Type

0M4

1 OM1

3 OM3

4

S OS2

2. Choose Product Family u

**Product Family** H FX UHD U FX Ultra (1" Pull) FX U Angled Left R FX U Angled Right

3. Choose Port Count (Patch Side)



06 12 18

4. Choose Connector (Patch Side)



Connector (Patch Side) LD LC Duplex LA LC/APC Duplex SD SC Duplex SC SC Simplex SA SC/APC Duplex SB | SC/APC Simplex ST ST

5. Choose Connector (Trunk Side)



Connector (Trunk Side) MM MP0-12 (m) MF MP0-12 (f)

Polarity (Trunk)

6. Choose



Polarity (Trunk) Α Type-A Type-A ALT.



Adapter Color Т Beige N Black Α Aqua Erika V. В Blue G Green

For further options contact Belden for custom Engineered solutions.



# 000

#### Standard Type-A Cassettes (Base12)

			-	-				
Description			Belden Part Number					
Patch Ports (fibers)	Trunk Ports	Family	OM1 Beige Adapters	OM3 Aqua Adapters	OM4 Erika Violet Adapters	OS2 Blue Adapters	OS2/APC Green Adapters	
LC Duple	LC Duplex to MPO-12(12f) Female							
18 (36)	3	FX UHD*	_	FC3H18LDMF	FC4H18LDMF	FCSH18LDMF	FCSH18LAMF	
12 (24)	2	FX Ultra	FC1U12LDMF	FC3U12LDMF	FC4U12LDMF	FCSU12LDMF	FCSU12LAMF	
SC Duple	ex to MPO-	12(12f) F	emale					
6 (12)	1	FX Ultra	FC1U06SDMF	FC3U06SDMF	FC4U06SDMF	FCSU06SDMF	FCSU06SAMF	
SC Simp	SC Simplex to MPO-12(12f) Female							
12 (12)	1	FX Ultra	_	_	-	FCSU12SCMF	FCSU12SBMF	

<sup>\*</sup>Optional HD Patch cord release tool AX104685

#### Standard Type-A-Alternate Cassettes (Base12)

[	Description		Belden Part Number					
Patch Ports (fibers)	Trunk Ports	Family	OM1 Beige Adapters	OM3 Aqua Adapters	OM4 Erika Violet Adapters	OS2 Blue Adapters	OS2/APC Green Adapters	
LC Duple	LC Duplex to MPO-12(12f) Female							
18 (36)	3	FX UHD	-	FC3H18LDMF1A	FC4H18LDMF1E	FCSH18LDMF1B	FCSH18LAMF1G	
12 (24)	2	FX Ultra	FC1U12LDMF1T	FC3U12LDMF1A	FC4U12LDMF1E	FCSU12LDMF1B	FCSU12LAMF1G	
SC Duple	x to MPO	-12(12f)	Female					
6(12)	1	FX Ultra	FC1U06SDMF1T	FC3U06SDMF1A	FC4U06SDMF1E	FCSU06SDMF1B	FCSU06SAMF1G	
SC Simpl	SC Simplex to MPO-12(12f) Female							
12(12)	1	FX Ultra	_	_	_	FCSU12SCMF1B	FCSU12SBMF1G	

#### **Standard Splice Cassettes**

Description		Belden Part Number							
Patch Ports (fibers)	OM1 Beige Adapters	OM3 Aqua Adapters	OM4 Erika Violet Adapters	SM Blue Adapters	OS2/APC Green Adapters				
MPO Type-A (Key-Up/Key-Down)									
12 (144)	FC1H12MPFS	FC3H12MPFS	FC4H12MPFS	-	FCSH12MPFS				
LC Duplex									
12 (24)	FC1H12LDFS	FC3H12LDFS	FC4H12LDFS	FCSH12LDFS	FCSH12LAFS				
SC Duplex									
6 (12)	FC1H06SDFS	FC3H06SDFS	FC4H06SDFS	FCSH06SDFS	-				
SC Simplex									
12 (12)	-	-	-	-	FCSH12SBFS				
ST (Metal Ada	pters)								
12 (12)	<b>←</b>		— FCSH12STFS —		<b></b>				
Splice Only (N	o Adapters)								
N/A (144)	<b>←</b>	•	— FCZ00BBFS —	•	<b>→</b>				

FX Brilliance Universal (page 49) or FX Pigtails (page 31 or 39) sold separately.

#### Standard FX UHD Angled Cassettes (Base12)

Description		Left		Right				
Patch Ports (fibers)	OM3 Aqua OM4 Erika Violet SM Blue Adapters Adapters Adapters		OM3 Aqua Adapters	OM4 Erika Violet Adapters	OS2 Blue Adapters			
LC Duplex to MPO-12(12f) Female Type-A								
12(24)	FC3L12LDMF	FC4L12LDMF	FCSL12LDMF	FC3R12LDMF	FC4R12LDMF	FCSR12LDMF		
LC Duplex to	MPO-12 (121	) Female Typ	e-A Alternate	•				
12(24)	FC3L12LDMF1A	FC4L12LDMF1E	FCSL12LDMF1B	FC3R12IDMF1A	FC4R12LDMF1E	FCSR12LDMF1B		
SC Duplex to	MPO-12(12f	) Female Type	e-A					
6 (12)	FC3L06SDMF	FC4L06SDMF	FCSL06SDMF	FC3R06SDMF	FC4R06SDMF	FCSR06SDMF		
SC Duplex to	SC Duplex to MPO-12(12f) Female Type-A Alternate							
6 (12)	FC3L06SDMF1A	FC4L06SDMF1E	FCSL06SDMF1B	FC3R06SDMF1A	FC4R06SDMF1E	FCSR06SDMF1B		





# Fiber Express® Cassettes

#### **Belden FX UHD Base8 Cassettes**

Optimized for SR4 and PSM4 based architectures like 40G and 100G Ethernet as well as Compute, Switch and Storage equipment with groupings of 4, 8 and 12 ports. Belden Base8 Cassettes optimize costs when used with Base8 MPO Trunks and Patch cords by eliminating dark fiber associated with SR4 & PSM4 architectures.





#### Tailored FX UHD and FX Ultra Cassettes (Base8)

#### Building a SmartPart Number

Fixed Letter Series



Fiber Type



Fib	Fiber Type					
3	OM3					
4	OM4					
S	0S2					

2. Choose Product Family



Product Family						
Н	FX UHD					
U	FX Ultra					
L	FX U Angled Left					
R FX U Angled Right						

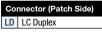
3. Choose Port Count (Patch Side)



	(Patch Side)						
04	4 Ports						
80	8 Ports						
12	12 Ports						
16	16 16 Ports						

4. Choose Connector (Patch Side)





5. Choose Connector (Trunk Side)



Connector (Trunk Side)					
	MP0-12 (8f) Male				
4F	MPO-12 (8f) Female				

6. Choose Polarity (Trunk)







Adapter Color							
Α	Aqua						
Е	Erika V.						
В	Blue						

For further options contact Belden for custom Engineered solutions.



#### Standard SR4 Optimizer Cassettes (Base8)

	Description		Belden Part Number				
Patch Ports (fibers)	Trunk Ports	Family	OM3 Aqua Adapters	OM4 Erika Violet Adapters	OS2/APC Green Adapters		
MPO-12(8f) Male to MPO-12(12f) Female							
6 x MPO-12 (8f)	4 x MPO-12 (12f)	FX Ultra	FC3U064MMF	FC4U064MMF	FCSU064MMF		
3 x MPO-12 (8f)	2 x MPO-12 (12f)	FX Ultra	FC3U034MMF	FC4U034MMF	FCSU034MMF		



#### Standard SR4 Cassettes (Base8)

	Description		Belden Part Number			
Patch Ports (fibers)	Trunk Ports	Family	OM3 Aqua Adapters	OM4 Erika Violet Adapters	OS2 Blue Adapters	
LC Duplex to MP	D-12(8f) Female					
16 (32)	4	FX UHD	FC3H16LD4F	FC4H16LD4F	FCSH16LD4F	
12 (24)	3	FX Ultra	FC3U12LD4F	FC4U12LD4F	FCSU12LD4F	
8 (16)	2	FX Ultra	FC3U08LD4F	FC4U08LD4F	FCSU08LD4F	
4 (8)	1	FX Ultra	FC3U04LD4F	FC4U04LD4F	FCSU04LD4F	

#### Standard SR4 Angled Cassettes (Base8)

Description		Left	-	Right					
Patch Ports (fibers)	OM3 Aqua Adapters	OM4 Erika Violet Adapters	OS2 Blue Adapters	OM3 Aqua OM4 Erika Violet OS2 Blue Adapters Adapters Adapters					
LC Duplex to MPO-12(8f) Female									
12 (24)	FC3L12LD4F	FC4L12LD4F	FCSL12LD4F	FC3L12LD4F	FC4L12LD4F	FCSL12LD4F			





# Fiber*Express*® Frames

#### **Tailored FX UHD and FX Ultra Frames**

#### Building a SmartPart Number

Fixed Letter Series

FF

1. Choose Fiber Type

3

Fiber Type

1 0M1

3 OM3

4 OM4

S 0S2

2. Choose Product Family

Product Family

H FX UHD



03 U FX Ultra (1" Pull) 06 12

3. Choose

18

4. Choose Connector for Patch Side Port Count



(Pa	tch Side)	
LD	LC Duplex	
LA	LC/APC Duplex	
LS	LC Duplex w/Shutters	
SD	SC Duplex	
SC	SC Simplex	
SA	SC/APC Duplex	
SB	SC/APC Simplex	
SS	SC Duplex w/ Shutters	
SR	SC Simplex w/ Shutters	
ST	ST	

MP MPO Up/Down MR MPO Up/Up




5. Choose

Adapter Color



FF3H18LD, FX UHD Frame, OM3, 18 Ports, LC Duplex, Aqua Adapters



FF3U12LD, FX Ultra Frame, OM3, 12 Ports, LC Duplex, Aqua Adapters



AX104572, FX Color-coded Icon Kit, (shown on frame)





#### Standard FX UHD and FX Ultra Frames

Description		Belden Part Number						
Patch Ports (fibers)	Family	OM1 Beige Adapters	OM3 Aqua Adapters	OM4 Erika Violet Adapters	SM Blue Adapters	SM/APC Green Adapters		
MPO Type-	A (Key-Up	o/Key-Down)						
18	FX UHD	-	FF3H18MP	FF4H18MP	-	FFSH18MP		
12	FX Ultra	_	FF3U12MP	FF4U12MP	-	FFSU12MP		
LC Duplex								
18 (36)	FX UHD	-	FF3H18LD	FF4H18LD	FFSH18LD	FFSH18LA		
12 (24)	FX Ultra	FF1U12LD	FF3U12LD	FF4U12LD	FFSU12LD	FFSU12LA		
SC Duplex								
6 (12)	FX Ultra	FF1U06SD	FF3U06SD	FF4U06SD	FFSU06SD	FFSU06SA		
SC Simple	K							
12 (12)	FX Ultra	-	-	_	FFSU12SC	FFSU12SB		
ST								
12 (12), Metal	FX Ultra	<b>←</b>	FFS	U12ST-	<b></b>	_		


#### **KeyConnect Fiber Modules**

Description	Belden Part Number					
Description	Almond	Elec. White	Black			
LC Duplex - OM3 (Aqua Adapter)	AX104937	AX104938	AX104939			
LC Duplex - OM4 (Erika Violet Adapter)	AX105641-AL	AX105641-EW	AX105641-BK			
SC Simplex OM1 (Beige Adapter)	AX102683	AX102684	AX102685			
SC Simplex - OM3 (Aqua Adapter)	AX105643-AL	AX105643-EW	AX105643-BK			
ST- Metal	AX102242	AX102243	AX102244			







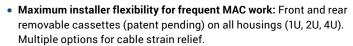


# Fiber Express® Enterprise Closet X (ECX)

#### **Improving on Best-in-Class!**

Belden's new FiberExpress (FX) Enterprise Closet X (ECX) Patch Panel system is an elegant, intuitive and flexible solution that has been designed to maximize installer flexibility when compared to industry-leading solutions. FX ECX has been optimized for LAN environments, and provides an easy-to-deploy, efficient solution for installers.

#### **Benefits**





- Simplified installation with fewer detachable components: Cassette rails molded into housing. No need for extra rail components that can get lost.
- Reduce space and cost: ECX accepts mixed-media copper/fiber using KeyConnect frames. Leverage our broad line of KeyConnect copper connectivity products.
- Eliminate cassette pinch points: ECX Splice Cassettes integrate slack management into the cassette lid. This simplifies fiber routing and eliminates pinch points.

#### **Features**

- Up to 192 LC Duplex ports (384 fibers) in 4U housing
- Tool-less, removable, clear doors and top covers
- · Clear top cover for better light and visibility
- Removable front and rear housing (4U)
- Complete family of cassettes and frames
  - LC, SC, ST and MPO adapters available
- · Supports all modern field-termination techniques
  - Pigtails with splice trays
  - Splice cassettes
  - Splice-on connectors (FX Fusion)
  - Mechanical splice connectors (FX Brilliance Universal)











#### **Ordering Information**

#### **FX ECX Housings**

Description	Max Capacity	Belden Part Number
1U Housing	2 Cassettes or Frames	ECX-01U
2U Housing	4 Cassettes or Frames	ECX-02U
4U Housing	12 Cassettes or Frames	ECX-04U

#### Kits/Accessories

Description	Belden Part Number
3 Inch Bracket Mount (4U)	ECX-BRKTMNT-3
Flush Bracket Mount (4U)	ECX-BRKTMNT-0
Lock Kit (1U/2U/4U)	ECX-LOCKKIT

Additional resources available, see belden.com/ecx for more information.

#### **Splice Cassettes**

Description	Belden Part Number						
Patch Ports (fibers)	OM3 Aqua Adapters	OM4 Erika Violet Adapters	OS2 Blue Adapters	OS2 APC Green Adapters			
LC Duplex							
12 (24)	FC3X12LDFS	FC4X12LDFS	FCSX12LDFS	FCSX12LAFS			
SC Duplex							
12 (24)	FC3X12SDFS	FC4X12SDFS	FCSX12SDFS	FCSX12SAFS			

Please see table below for more adapter/port count options!

To use the configuration matrices, make a selection from each category and combine to form a custom part number. See examples below.

FX EC	X ECX Splice Cassette Options					Part r	below:	FCSX06SCFS		
FC	s x			06		sc		FS		
	ı	iber Type	Family		Port Count (Patch Side)					Connector (Trunk Side)
	1	0M1	Х	ECX	03	3 ports	LD	LC Duplex	FS	Splice Cassette
	3	OM3			06	6 ports	LA	LC Duplex APC		
	4	0M4			08	8 ports	SD	SC Duplex		
	S	0\$2			12	12 ports	SC	SC Simplex		
							SA	SC Duplex APC		
							SB	SC Simplex APC		
							ST	ST		

#### **FX ECX Frames/Adapter Strips**

Description		Belden Part Number						
Patch Ports (fibers)	OM3 Aqua Adapters	OM4 Erika Violet Adapters	OS2 Blue Adapters	OS2 APC Green Adapters				
LC Duplex								
12 (24)	FF3X12LD	FF4X12LD	FFSX12LD	FFSX12LA				
SC Duplex								
12 (24)	FF3X12SD	FF4X12SD	FFSX12SD	FFSX12SA				

Please see table below for more adapter/port count options!

FX EC	K Fran	ne Options	Pa	art number e	xample f	rom configuration	n shown below:	FFSX06SC	
FF		S		X		06	sc		
	Fiber Type		Fai	mily	Port Count (Patch Side)			Connector (Patch Side)	
	1	OM1	Х	ECX	03	3 ports	LD	LC Duplex	
	3	OM3			06	6 ports	LA	LC Duplex APC	
	4	OM4			08	8 ports	SD	SC Duplex	
	S	0\$2			12	12 ports	SC	SC Simplex	
					16	16 ports	SA	SC Duplex APC	
							SB	SC Simplex APC	
							ST	ST	







# Fiber Cable Assemblies

# Section Table of Contents

Fiber Cable Assemblies	
FX@E LSZH Rated Assemblies	32-39
LSZH Patch Cords	32-33
LSZH Pigtail and Patch Cord Configurators	34-35
LSZH Trunk Assemblies	36-37
LSZH Trunk Assemblies Configurators	38–39
FX CMR/CMP Rated Assemblies	40-45
CMR/CMP Patch Cords	40-41
CMR/CMP Patch Cords and Cable Assemblies Configurators	42-43
CMR/CMP Trunk Assemblies	44-45
SFP+ Active Optical Cable/Transceiver	46-47



## LSZH Patch Cords

#### FiberExpress Pre-Terminated Assemblies - FX Patch Cords

Uncomplicated, robust, versatile and conveniently available. Superior quality and performance FX patch cords deliver a robust design to withstand the rigours of daily use in both off- the-shelf standard configurations and rapid custom tailored installations.

#### **Faster**

- Faster delivery with off-the shelf availability of standard items
- Faster identification of fiber type with Erika Violet for OM4 cables

#### **Easier**

- Easier installation in dense cable trays with small diameter cord options
- Easier ordering with simple intelligent SmartPart Numbers
- Easier polarity management with industry leading easy-to-use duplex clips

#### **Better**

- Better architectural flexibility with low-loss OM4 0.2 dB MPO and 0.15 dB LC connectors
- Better ruggedization with larger diameter cord options
- Better flexibility with multiple connector options including LC, SC, ST and MPO



FX LC Duplex Patch Cords, Assortment

FX MPO-12(f) Patch Cords, Assortment

FX SC Duplex Patch Cords, Assortment



FX ST Patch Cords, Assortment

#### **FX Patch Cords - Standard Performance**

Description	FX OM1	FX OM3	FX OM4	FX SM	FX SM/APC		
Cable Performance - LC/SC/ST							
IL Max. 850 nm/1300 nm (dB/Km)	3.5/1.2	3.25/1.2	3.0/1.2	-	-		
IL Max. 1310 nm/1550 nm (dB/Km)	-	_	-	0.5/	0.5		
Fire Rating		I	LC/SC/ST: LSZH				
Cable Style	LC: Interconnect Duplex Zip 2 mm SC/ST/Hybrid: Interconnect Duplex Zip 3 mm						
Connector Performance - LC/SC	Connector Performance - LC/SC/ST						
IL Max. (dB)	0.25	0.25	0.15	0.35	0.35		
Polish - RL Typ. (dB)	PC - 30	PC - 30	PC - 30	UPC - 55	APC - 65		
Polarity		ı	A-T0-B / B-T0-A				
Cable Performance - MPO							
IL Max. 850 nm/1300 nm (dB/Km)	3.5/1.2	3.25/1.0	3.0/1.0	-			
IL Max. 1310 nm/1550 nm (dB/Km)	-	_	-	0.5/	0.5		
Fire Rating			LSZH				
Cable Style		MPO-12: Inte	erconnect Mini-F	Round 2 mm			
Connector Performance - MPO	Connector Performance - MPO						
IL Max. (dB)	0.5	0.35	0.2	- 0.75			
Polish - RL Typ. (dB)	PC - 30	PC - 30	PC - 30	– APC - 60			
Polarity		Type-B					



#### FX@E LSZH Patch Cords (Standard)

A&E LJZII	Patch Cords (	otanuaru,					
Length in M	OM1	OM3	0M4	0\$2	OS2/APC		
LC Duplex to LC Duplex 2mm zipcord							
2m	-	GP-32LDLD002M	GP-42LDLD002M	GP-S2LDLD002M	GP-S2LALA002M		
3m	-	GP-32LDLD003M	GP-42LDLD003M	GP-S2LDLD003M	GP-S2LALA003M		
5m	-	GP-32LDLD005M	GP-42LDLD005M	GP-S2LDLD005M	GP-S2LALA005M		
7m	-	GP-32LDLD007M	GP-42LDLD007M	GP-S2LDLD007M	GP-S2LALA007M		
SC Duplex to	SC Duplex 2mm	zipcord					
2m	GP-12SDSD002M	GP-32SDSD002M	GP-42SDSD002M	GP-S2SDSD002M	GP-S2SASA002M		
3m	GP-12SDSD003M	GP-32SDSD003M	GP-42SDSD003M	GP-S2SDSD003M	GP-S2SASA003M		
5m	GP-12SDSD005M	GP-32SDSD005M	GP-42SDSD005M	GP-S2SDSD005M	GP-S2SASA005M		
7m	GP-12SDSD007M	GP-32SDSD007M	GP-42SDSD007M	GP-S2SDSD007M	GP-S2SASA007M		
ST to ST 2mn	n zipcord						
2m	GP-12STST002M	GP-32STST002M	GP-42STST002M	GP-S2STST002M	-		
3m	GP-12STST003M	GP-32STST003M	GP-42STST003M	GP-S2STST003M	-		
Hybrid: LC D	uplex to SC Dupl	ex 2mm zipcor	d				
2m	GP-12LDSD002M	GP-32LDSD002M	GP-42LDSD002M	GP-S2LDSD002M	GP-S2LASA002M		
3m	GP-12LDSD003M	GP-32LDSD003M	GP-42LDSD003M	GP-S2LDSD003M	GP-S2LASA003M		
Hybrid: SC D	uplex to ST 2mm	zipcord					
2m	GP-12SDST002M	GP-32SDST002M	=	GP-S2SDST002M	-		
3m	GP-12SDST003M	GP-32SDST003M	=	GP-S2SDST003M			

#### FX@E LSZH MPO Patch Cords (Standard)

Length in M	OM1	0М3	0М4	<b>0</b> \$2	OS2/APC				
MPO BASE-8	MPO BASE-8 Female to MPO BASE-8 Female								
5m	-	GP-374F4F005M	GP-474F4F005M	-	GP-S74F4F005M				
15m	-	GP-374F4F015M	GP-474F4F015M	-	GP-S74F4F015M				
30m	-	GP-374F4F030M	GP-474F4F030M	-	GP-S74F4F030M				
MPO BASE-12	Female to MPC	BASE-12 Fem	ale						
5m	-	GP-37MFMF005M	GP-47MFMF005M	-	GP-S7MFMF005M				
15m	-	GP-37MFMF015M	GP-47MFMF015M	-	GP-S7MFMF015M				
30m	-	GP-37MFMF030M	GP-47MFMF030M	-	GP-S7MFMF030M				


#### FX@E LSZH Hydra Patch Cords (Standard)

Length in M	OM1	0М3	0М4	<b>0</b> \$2	OS2/APC
MPO BASE-12	Female to LC	Duplex (Fan-out	1.5m x In-line)		
5m	-	GP-37MFLD005MA	GP-47MFLD005MA	-	GP-S7MFLD005MA
15m	-	GP-37MFLD015MA	GP-47MFLD015MA	-	GP-S7MFLD015MA
30m	-	GP-37MFLD030MA	GP-47MFLD030MA	-	GP-S7MFLD030MA
SR4/PSM4: M	PO BASE-8 Fen	nale to LC Dupl	ex (Fan-out 1.5)	m x In-line)	
5m	-	GP-374FLD005M4	GP-474FLD005M4	-	GP-S74FLD005M4
15m	-	GP-374FLD015M4	GP-474FLD015M4	-	GP-S74FLD015M4
30m	-	GP-374FLD030M4	GP-474FLD030M4	-	GP-S74FLD030M4





# LSZH Pigtail and Patch Cord Configurators



#### **FX Pigtails**

Established technology with a pedigree of resilience. Traditional fusion splice-on connectors with pigtails provide factory-polished performance with field-termination convenience within harsh environments.

#### **Faster**

- Faster connector identification with color-coded pigtail kits
- Faster delivery with standard LC, SC or ST 2 meter pigtail kits

#### **Easier**

- Easier field-termination with factory pre-terminated connectors
- Easier ordering with intuitive SmartPart numbers

#### **Better**

- Better quality with precision factory-polished connectors
- Better insertion loss at 0.2 dB MPO-12 and 0.15 dB Max IL OM4

#### **Standard Performance**

Description	FX OM1	FX OM3	FX OM4	FX SM	FX SM/APC			
Cable Performance - LC/SC/ST								
IL Max. 850 nm/1300 nm (dB/Km)	3.5/1.2	3.25/1.2	3.0/1.2	_	-			
IL Max. 1310 nm/1550 nm (dB/Km)	-	-	-	0.5/	0.5			
Fire Rating	OFN (<= 3 m) OFNP for Interconnect Ribbon 12-fiber (> 3 m) OFNR for all other cables (> 3 m)							
Cable Style	OM1-Grav. OM3	coded fiber kit (6 3/0M4-Aqua, 0S ıplex, 2 mm/3 m	2-White, 250 un	n Bare ribbon fib	er. Interconnect			
Standard Length			2 meters					
Connector Performance - LC/SC	Connector Performance - LC/SC/ST							
IL Max. (dB)	0.25	0.25	0.15	0.35 0.35				
Polish - RL Typ. (dB)	PC - 30	PC - 30	PC - 30	UPC - 55	APC - 65			

Description	FX OM1	FX OM3	FX OM4	FX SM	FX SM/APC		
Cable Performance - MPO							
IL Max. 850 nm/1300 nm (dB/Km)	3.5/1.2	3.25/1.0	3.0/1.0	_			
IL Max. 1310 nm/1550 nm (dB/Km)	-	-	-	0.5/0.5			
Fire Rating	OFN (<= 3 m), OFNP (> 3 m)						
Cable Style	250 µm Bare	ribbon fiber, Inte	erconnect Ribbor Mini-Round 2 mn		Interconnect		
Standard Length			2 meters				
Connector Performance - MPO							
IL Max. (dB)	0.5	0.35	0.2	-	0.75		
Polish - RL Typ. (dB)	PC - 30	PC - 30	PC - 30	- APC - 60			

The default fan-out is 0.5 m when there is a transition in a pigtail kit: 900 µm Color-coded fiber kit or 250 µm Bare Ribbon fiber (R06 or R12).



#### **FX@E LSZH MPO Patch Cords**

IV	IPO Patch cords	Fiber	Cable Type	Connector 1	Connector 2	Length in M	Polarity
	GP-	3	7	MF	MF	003M	Α
		3 OM3	7 3mm Round Cord	4 M MPO Base-8 (M)	4 M MPO Base-8 (M)	005M to 100M	A Type-A
		4 0M4		4 F MPO Base-8 (F)	4 F MP0 Base-8 (F)	*use M as decimal	4 SR4/PSM4
		S 0S2		M M MPO Base-12 (M)	M M MPO Base-12 (M)		ONLY USED IF APPLICABLE
				M F MPO Base-12 (F)	M F MPO Base-12 (F)		FOR NON-STANDARD

#### **FX@E LSZH Hydra Patch Cords**

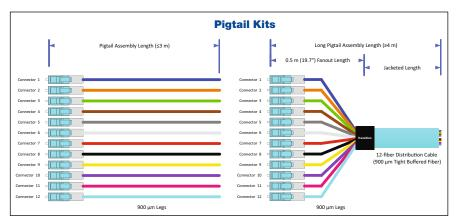
Hydra	Fiber	Cable Type	Connector 1	Connector 2	Length in M	Polarity
GP-	3	7	ММ	LD	003M	A
	3 OM3	7 3mm Round Cord	4 M MPO Base-8 (M)	L D LC Duplex	005M to 100M	A Type-A
	4 0M4	9 900u	4 F MPO Base-8 (F)	L C LC Simplex	*use M as decimal	4 SR4/PSM4
	S 0S2		M M MPO Base-12 (M)	L A LC/APC Duplex		ONLY USED IF APPLICABLE
			M F MPO Base-12 (F)	L B LC/APC Simplex		FOR NON-STANDARD
				S D SC Duplex		
				S C SC Simplex		
				S A SC/APC Duplex		
				S B SC/APC Simplex		

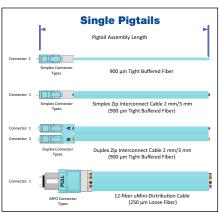
#### **FX@E LSZH Patch Cords**

Patch cords	Fiber	Cable Type	Connector 1	Connector 2	Length in M	Polarity
GP-	3	2	LD	LD	003M	Х
	1 0M1	2 2mm Duplex Zip Cord	L D LC Duplex	L D LC Duplex	005M to 100M	X A/B (Cross)
	3 OM3	3 3mm Duplex Zip Cord	L C LC Simplex	L C LC Simplex	*use M as decimal	S A/A (Straight)
	4 0M4	4 2mm Simplex Cord	L A LC/APC Duplex	L A LC/APC Duplex		ONLY USED IF APPLICABLE
	S 0S2	5 3mm Simplex Cord	L B LC/APC Simplex	L B LC/APC Simplex		FOR NON-STANDARD
			S D SC Duplex	S D SC Duplex		
			S C SC Simplex	S C SC Simplex		
			S A SC/APC Duplex	S A SC/APC Duplex		
			S B SC/APC Simplex	S B SC/APC Simplex		
			F C FC	F C FC		
			F A FC/APC	F A FC/APC		
			S T ST	S T ST		

#### **FX@E LSZH Pigtails**

Pigtails	Fiber	Cable Type	Connector	Length in M	Packaging Packaging
GT-	3	9	LC	001M	R12
	1 0M1	9 900u	L D LC Duplex	005M to 009M	S01 Single Pack (for 900u MPO only)
	3 OM3	2 2mm Duplex Zip Cord	L C LC Simplex	*use M as decimal	B12 12 Pack 900u
	4 0M4	4 2mm Simplex Cord	L A LC/APC Duplex		R12 Rainbow 12 Pack (900u)
	S 0S2		L B LC/APC Simplex		S1 Single Pack only for Jacketed pigtails
			S D SC Duplex		
			S C SC Simplex		
			S A SC/APC Duplex		
			S B SC/APC Simplex		
			F C FC		
			F A FC/APC		
			S T ST		
			4 M MPO Base-8 (M)		
			4 F MPO Base-8 (F)		
			M M MPO Base-12 (M)		
			M F MPO Base-12 (F)		
			N M MPO Base-24 (M)		
			N F MPO Base-24 (F)		







# LSZH Trunk Assemblies



Trunk, OM4,
MPO-12 (Male to Male),
Type-B, 1 x MPO-12 (12 fibers), 10 m, Mini-Distribution
4.8 mm (Double-Jacket), Erika Violet Jacket

#### **FX MPO Trunk Assemblies**

Innovative performance with ingrained simplicity. Industry-leading low-loss MPO Trunks are the foundation of Easier, Faster and Better pre-terminated fiber connectivity solutions revolutionizing the data center.

#### **Faster**

- Faster identification of fiber type with Erika Violet for OM4 Cable, Connectors and Adapters
- · Faster installation with pre-terminated solutions

#### **Easier**

- · Easier installation with 3-flange real and default pulling eye
- Easier ordering with simple intelligent SmartPart Numbers
- Easier upgradability to 40G and 100G with MPO pre-term solutions

#### **Better**

- Better architectural flexibility with high-performance 0.2 dB OM4 MPO connectors
- Better quality through exhaustive design validation against TIA standards
- Better contamination control with Data Center ready packaging



FX MPO
Trunk, OM3,
MPO-12 (Male to Male),
Type-B, 1 x MPO-12 (12 fibers), 10 m, Mini-Distribution
4.8 mm (Double-Jacket), Aqua Jacket

#### **FX MPO Trunk Assemblies - Standard Performance**

Description	FX OM1	FX OM3	FX OM4	FX SM				
Cable Performance								
IL Max. 850 nm/1300 nm (dB/Km)	3.5/1.2	3.25/1.0	3.0/1.0	-				
IL Max. 1310 nm/1550 nm (dB/Km)	-	-	-	0.35/0.25				
Fire Rating		Plei	num					
Cable Style	uMini-Distributon and Mini-Distribution cables							
Connector Performance - MPO-12								
IL Max. (dB)	0.5	0.35	0.2	0.75				
Polish - RL Typ. (dB)	PC - 30	PC - 30	PC - 30	APC - 60				
Fanout Length		0.5 m,	In-Line					
Connector Performance - MPO-24	Connector Performance - MPO-24							
IL Max. (dB) 0.5 0.35 0.35								
Polish - RL Typ. (dB)	PC - 30	PC - 30	PC - 30	APC - 60				



### **FX@E LSZH Multi-fiber Assemblies**

Length in M	OM1	OM3	OM4	0\$2	OS2/APC
LC Duplex to	LC Duplex 2mm	zipcord			
10m	-	G-3LLDLD010M	G-4LLDLD010M	G-SLLDLD010M	G-SLLALA010M
15m	-	G-3LLDLD015M	G-4LLDLD015M	G-SLLDLD015M	G-SLLALA015M
20m	-	G-3LLDLD020M	G-4LLDLD020M	G-SLLDLD020M	G-SLLALA020M
30m	-	G-3LLDLD030M	G-4LLDLD030M	G-SLLDLD030M	G-SLLALA030M
SC Duplex to	SC Duplex 2mm	zipcord			
10m	G-1LSDSD010M	G-3LSDSD010M	G-4LSDSD010M	G-SLSDSD010M	G-SLSASA010M
15m	G-1LSDSD015M	G-3LSDSD015M	G-4LSDSD015M	G-SLSDSD015M	G-SLSASA015M
20m	G-1LSDSD020M	G-3LSDSD020M	G-4LSDSD020M	G-SLSDSD020M	G-SLSASA020M
30m	G-1LSDSD030M	G-3LSDSD030M	G-4LSDSD030M	G-SLSDSD030M	G-SLSASA030M
Hybrid: LC Du	plex to SC Dup	lex 2mm zipcor	d		
10m	G-1LLDSD010M	G-3LLDSD010M	G-4LLDSD010M	G-SLLDSD010M	G-SLLASA010M
15m	G-1LLDSD015M	G-3LLDSD015M	G-4LLDSD015M	G-SLLDSD015M	G-SLLASA015M

### FX@E LSZH MPO Trunk Cables

Length in M	OM1	0М3	0М4	0\$2	OS2/APC
MPO BASE-8	Female to MPO	BASE-8 Female	<b>e</b>		
10m	-	G-3L4F4F010MB	G-4L4F4F010MB	-	G-SL4F4F010MB
20m	-	G-3L4F4F020MB	G-4L4F4F020MB	-	G-SL4F4F020MB
30m	-	G-3L4F4F030MB	G-4L4F4F030MB	-	G-SL4F4F030MB
MPO BASE-12	Female to MPC	BASE-12 Fem	ale		
10m	-	G-3LMFMF010MB	G-4LMFMF010MB	-	G-SLMFMF010MB
20m	-	G-3LMFMF020MB	G-4LMFMF020MB	-	G-SLMFMF020MB
30m	-	G-3LMFMF030MB	G-4LMFMF030MB	-	G-SLMFMF030MB


### FX@E LSZH Hydra Trunk Cables

OM1	0М3	OM4	0\$2	OS2/APC
Female to LC	Duplex (Fan-out	0.5m x In-line)		
-	G-3LMFLD010MB	G-4LMFLD010MB	-	G-SLMFLA010MB
-	G-3LMFLD020MB	G-4LMFLD020MB	-	G-SLMFLA020MB
-	G-3LMFLD030MB	G-4LMFLD030MB	-	G-SLMFLA030MB
PO BASE-8 Fen	nale to LC Dupl	ex (Fan-out 0.5	m x In-line)	
-	G-3L4FLD010MB	G-4L4FLD010MB	-	G-SL4FLA010MB
-	G-3L4FLD020MB	G-4L4FLD020MB	-	G-SL4FLA020MB
-	G-3L4FLD030MB	G-4L4FLD030MB	-	G-SL4FLA030MB
	Female to LC I  PO BASE-8 Fem	Female to LC Duplex (Fan-out	Female to LC Duplex (Fan-out 0.5m x In-line)  - G-3LMFLD010MB G-4LMFLD010MB  - G-3LMFLD020MB G-4LMFLD020MB  - G-3LMFLD030MB G-4LMFLD030MB  PO BASE-8 Female to LC Duplex (Fan-out 0.5)  - G-3L4FLD010MB G-4L4FLD010MB  - G-3L4FLD020MB G-4L4FLD020MB	Female to LC Duplex (Fan-out 0.5m x In-line)



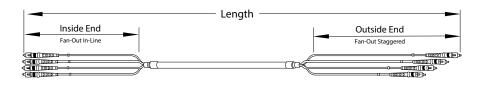


### LSZH Trunk Assemblies Configurators



### **FX Multi-Fiber Cable Assemblies**

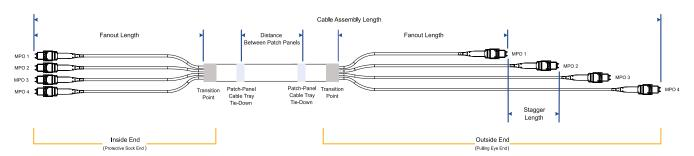
Superior consistent craftsmanship culminating in near instantaneous installation. Highly configurable multi-fiber pre-terminated cable assemblies are engineering for maximum performance and crafted ensuring superior quality.



### **Pulling Eye Diameter**

Description	12-Fiber	24-Fiber	36-Fiber	48-Fiber	72-Fiber	96-Fiber	144-Fiber
Installation Diameter - MPO-12 (Total Connectors)	1	2	3	4	6	8	12
1 Connector per Bundle, 8 cm Bundle Stagger		19.5 mm					
2 Connectors per Bundle, 8 cm Bundle Stagger				25.4 mm	25.4 mm	25.4 mm	25.4 mm
3 Connectors per Bundle, 8 cm Bundle Stagger					30.0 mm	30.0 mm	30.0 mm
4 Connectors per Bundle, 8 cm Bundle Stagger						31.7 mm	31.7 mm
6 Connectors per Bundle, 8 cm Bundle Stagger							38.1 mm
One Bundle, No Stagger (in-line)	19.5 mm	25.4 mm	30.0 mm	31.7 mm	38.1 mm	41.9 mm	50.8 mm





### Our End-to-End Expertise. Your End-to-End Solution.



### **FX@E LSZH MPO Trunk Cable Assemblies**

MP0 Trunks	F	iber		Cable Type		Connector 1			Connector 2	Length in M		Polarity	Fi	iber Count		Fan-Out Geometry
G-		3		L		MF		MF		005M	Α			В		1
	3	0M3	L	LSZH	4	MPO Base-8 (M)	4	M	MPO Base-8 (M)	005M to 500M	Α	Type-A	С	24 Fiber	D	0.5m x In-line
	4	0M4	С	CPR C Class LSZH	4	MP0 Base-8 (F)	4	F	MPO Base-8 (F)		В	Туре-В	F	48 Fiber	Ε	1.0m x In-line
	S	0S2	L	I/O LSZH All Dielectric	M	MPO Base-12 (M)	M	l M	MPO Base-12 (M)		С	Type-C	I	72 Fiber	F	1.5m x In-line
			0	Outdoor All Dielectric	M	MP0 Base-12 (F)	M	l F	MPO Base-12 (F)		4	SR4/PSM4	J	96 Fiber	G	2.0m x In-line
			R	Outdoor Armored						-			K	144 Fiber	1	0.5m x Staggered 80mm - 1 conn.
															2	0.5m x Staggered 80mm - 2 conn.
															3	0.5m x Staggered 80mm - 3 conn.
														4		0.5m x Staggered 80mm - 4 conn.
															6	0.5m x Staggered 80mm - 6 conn.
															LY L	JSED for HIGH FIBER COUNT

### FX@E LSZH Hydra Trunk Cable Assemblies

Hydra Trunks	Fi	ber	Cable Type		Connector 1		Connector 2		Length in M		Polarity	F	iber Count		Fan-Out Geometry
G-		4	2		MF			LD	005M		4		В		E
	3	0M3	L LSZH	4	M MPO Base-8 (M)	L	. D	LC Duplex	005M to 500M	Α	Type-A	C	24 Fiber	D	0.5m x In-line
	4	0M4	C CPR C Class LSZH	4	F MPO Base-8 (F)	L	C	LC Simplex		4	SR4/PSM4	F	48 Fiber	Ε	1.0m x In-line
	S	0S2		M	M MPO Base-12 (M)	L	. A	LC/APC Duplex						F	1.5m x In-line
_			•	М	F MPO Base-12 (F)	L	. В	LC/APC Simplex						G	2.0m x In-line
						S	D	SC Duplex					ON	LY	USED for HIGH FIBER COUNT
						S	С	SC Simplex							
						S	A	SC/APC Duplex							
						S	В	SC/APC Simplex							

### FX@E LSZH Multi-fiber Trunk Cable Assemblies

Multi-fiber Trunks	Fiber		Cable Type			Connector 1			Connector 2	Length in M		Polarity	F	Fiber Count		Fan-Out Geometry	
G-	S		D		LD		LD		LD	005M		Х		A		E	
	3 OM3	L	LSZH	L	D	LC Duplex	L	D	LC Duplex	005M to 500M	Χ	A/B (Cross)	1	1 Fiber	D	0.5m x In-line	
	4 0M4	С	CPR C Class LSZH	L	С	LC Simplex	L	С	LC Simplex		S	A/A (Straight)	2	2 Fiber	Ε	1.0m x In-line	
	S 0S2	1	I/O LSZH All Dielectric	L	Α	LC/APC Duplex	L	Α	LC/APC Duplex				Α	12 Fiber	F	1.5m x In-line	
		0	Outdoor All Dielectric	L	В	LC/APC Simplex	L	В	LC/APC Simplex				С	24 Fiber	G	2.0m x In-line	
		R	Outdoor Armored	S	D	SC Duplex	S	D	SC Duplex	]			F	48 Fiber			
				S	С	SC Simplex	S	С	SC Simplex					ONI	Υl	ISED for HIGH FIBER COUNT	
				S	Α	SC/APC Duplex	S	Α	SC/APC Duplex								
				S	В	SC/APC Simplex	S	В	SC/APC Simplex	1							





### CMR/CMP Patch Cords

### FiberExpress Pre-Terminated Assemblies - FX Patch Cords

Uncomplicated, robust, versatile and conveniently available. Superior quality and performance FX patch cords deliver a robust design to withstand the rigours of daily use in both off- the-shelf standard configurations and rapid custom tailored installations.

### **Faster**

- Faster delivery with off-the shelf availability of standard items
- Faster identification of fiber type with Erika Violet for OM4 cable and connectors

### **Easier**

- Easier installation in dense cable trays with small diameter cord options
- Easier ordering with simple intelligent SmartPart Numbers
- Easier polarity management with industry leading easy-to-use duplex clips

### **Better**

- Better architectural flexibility with low-loss OM4 0.2 dB MPO and 0.15 dB LC connectors
- Better ruggedization with larger diameter cord options
- Better flexibility with multiple connector options including LC, SC, ST and MPO
- Better quality through exhaustive design validation against TIA standards



FX LC Duplex Patch Cords, Assortment

FX MPO-12(f) Patch Cords, Assortment



FX LC Duplex UHD Uniboot Patch Cords, Assortment

FX SC Duplex Patch Cords, Assortment



FX ST Patch Cords, Assortment

### FX Patch Cords - Standard Performance

-X Patch Cords - Standard	Periormano	e							
Description	FX OM1	FX OM3	FX OM4	FX SM	FX SM/APC				
Cable Performance - LC/SC/S	Т								
IL Max. 850 nm/1300 nm (dB/Km)	3.5/1.2	3.25/1.2	3.0/1.2	-	_				
IL Max. 1310 nm/1550 nm (dB/Km)	-	-	-	0.5	0.5				
Fire Rating			LC/SC/ST: Riser						
Cable Style		LC Uniboot: In	connect Duplex 2 terconnect Mini- Interconnect Du	-Round 2 mm					
Connector Performance - LC/	SC/ST								
IL Max. (dB)	0.25	0.25	0.15	0.35	0.35				
Polish - RL Typ. (dB)	PC - 30	PC - 30	PC - 30	UPC - 55	APC - 65				
Polarity		,	A-T0-B / B-T0-A						
Cable Performance - MPO									
IL Max. 850 nm/1300 nm (dB/Km)	3.5/1.2	3.25/1.0	3.0/1.0	-	-				
IL Max. 1310 nm/1550 nm (dB/Km)	-	-	-	0.5	/0.5				
Fire Rating			Plenum						
Cable Style		MP0-12: Into	erconnect Mini-F	Round 2 mm					
Connector Performance - MPC									
IL Max. (dB)	0.5	0.35	0.2	- 0.75					
Polish - RL Typ. (dB)	PC - 30	PC - 30	PC - 30	– APC - 60					
Polarity			Type-B						

### Our End-to-End Expertise. Your End-to-End Solution.



### **FX Accessory Duplex Clips**

		В	elden Part Numbe	r	
Description	OM1 Beige	OM3 Aqua	0M4 Erika Violet	0S2 Blue	OS2 Green
LC Duplex	FXFACLLDB25T	FXFACLLDB25A	FXFACLLDB25E	FXFACLLDB25B	FXFACLLDB25G
Mini-LC Duplex	◀	FX	FACLLMB25N (Blac	k)	<b></b>

### **Standard FX Patch Cords**

Length (m)	OM1 Beige/Orange	OM3 Aqua	OM4 Erika Violet	OS2 Blue/Yellow	OS2/APC Green/Yellow
MPO-12(8f) F	emale to MPO-1	2(8f) Female - I	Base8		
2	_	FP34F4F002M	FP44F4F002M	_	FPS4F4F002M
3	-	FP34F4F003M	FP44F4F003M	-	FPS4F4F003M
5	_	FP34F4F005M	FP44F4F005M	_	FPS4F4F005M
MPO-12(12f)	Female to MPO-	12(12f) Female	- Base12		
2	-	FP3MFMF002M	FP4MFMF002M	_	FPSMFMF002N
3	_	FP3MFMF003M	FP4MFMF003M	_	FPSMFMF003N
5	-	FP3MFMF005M	FP4MFMF005M	_	FPSMFMF005N
MPO-24 Fem	ale to MPO-24 F	emale			
2	_	FP3NFNF002M	FP4NFNF002M	_	FPSNFNF002M
3	_	FP3NFNF003M	FP4NFNF003M	-	FPSNFNF003N
5	_	FP3NFNF005M	FP4NFNF005M	-	FPSNFNF005N
LC Duplex UP	ID Uniboot to LC	Duplex UHD U	niboot		
2	_	FP3LULU002M	FP4LULU002M	FPSLULU002M	_
3	_	FP3LULU003M	FP4LULU003M	FPSLULU003M	_
5	_	FP3LULU005M	FP4LULU005M	FPSLULU005M	_
LC Duplex to	LC Duplex				
2	FP1LDLD002M	FP3LDLD002M	FP4LDLD002M	FPSLDLD002M	FPSLALA002N
3	FP1LDLD003M	FP3LDLD003M	FP4LDLD003M	FPSLDLD003M	FPSLALA003N
5	FP1LDLD005M	FP3LDLD005M	FP4LDLD005M	FPSLDLD005M	FPSLALA005M
SC Duplex to	SC Duplex				
2	FP1SDSD002M	FP3SDSD002M	FP4SDSD002M	FPSSDSD002M	FPSSASA002N
3	FP1SDSD003M	FP3SDSD003M	FP4SDSD003M	FPSSDSD003M	FPSSASA003N
5	FP1SDSD005M	FP3SDSD005M	FP4SDSD005M	FPSSDSD005M	FPSSASA005N
ST to ST (Dup	plex Cord)				
2	FP1STST002M	FP3STST002M	FP4STST002M	FPSSTST002M	-
3	FP1STST003M	FP3STST003M	FP4STST003M	FPSSTST003M	_
5	FP1STST005M	FP3STST005M	FP4STST005M	FPSSTST005M	_
Hybrid: LC D	uplex to SC Dupl	ex			
2	FP1LDSD002M	FP3LDSD002M	FP4LDSD002M	FPSLDSD002M	FPSLASA002N
3	FP1LDSD003M	FP3LDSD003M	FP4LDSD003M	FPSLDSD003M	FPSLASA003N
5	FP1LDSD005M	FP3LDSD005M	FP4LDSD005M	FPSLDSD005M	FPSLASA005N
Hybrid: SC D	uplex to ST				
2	FP1LDST002M	FP3LDST002M		FPSLDST002M	_
3	FP1LDST003M	FP3LDST003M		FPSLDST003M	
5	FP1LDST005M	FP3LDST005M	-	FPSLDST005M	_
	IHD to LC Simple	ex UHD, Simplex	cord		
2	_		_	FPSLILI002M	FPSLFLF002M
3	_		_	FPSLILI003M	FPSLFLF003M
5	_	_	-	FPSLILI005M	FPSLFLF005M







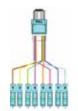
FP4LUMF002M, FX Hydra Patch Cord, OM4, MPO-12F (F) to 6 x LC Duplex UHD Uniboot, 2 m




FP4LDMF002M, FX Hydra Patch Cord, OM4, MPO-12F (F) to 6 x LC Duplex, 2 m



FP3LDMF002M, FX Hydra Patch Cord, OM3, MPO-12F (F) to 6 x LC Duplex, 2 m



FX Hydra Assembly SR4 Polarity MPO-12 8 Fiber (Base8)



FX Hydra Assembly Type A Polarity MPO-12 12 Fiber (Base12)

### CMR/CMP Patch Cords and Cable Assemblies Configurators

### **FX Hydra Patch Cords**

Uniquely suited within dense fixed environments. Compact alternative for statically configured patch cords and pre-term cassettes eliminates connection points to improve performance and alleviate space constraints.

### **Faster**

· Faster deployment at the switch with MPO to LC fanout construction

### **Easier**

· Easier upgradability from 10G to 40G or 100G with MPO connectivity

### **Better**

- Better identification of fiber type with Erika Violet for OM4 cable and connectors
- · Better airflow with small transition point construction

### **FX Hydra Assemblies - Standard Performance**

Description	FX OM3	FX OM4	FX SM	FX SM/APC
Cable Performance - LC/SC/ST				
IL Max. 850 nm/1300 nm (dB/Km)	3.25/1.0	3.0/1.0	-	-
IL Max. 1310 nm/1550 nm (dB/Km)	-	-	0.5/	0.5
Fire Rating		Plen	um	
Cable Style	LC Ü	IPO: Interconnect N niboot: Interconne LC: Interconnect Si	ct Mini-Round 2.0	mm
Connector Performance - LC				
IL Max. (dB)	0.25	0.15	0.35	0.35
Polish - RL Typ. (dB)	PC - 30	PC - 30	UPC - 55	APC - 65
Fanout Length		0.5 m, l	n-Line	
Connector Performance - MPO				
IL Max. (dB)	0.35	0.2	-	0.75
Polish - RL Typ. (dB)	PC - 30	PC - 30	-	APC - 60
Polarity		Тур	e-A	

See duplex clips on page 18

### **Standard FX Hydra Assemblies**

Description	OM3 Aqua	OM4 Erika Violet	OS2 Blue/Yellow
Base12 Duplex			
MPO-12(12f) Female to 6 x LC Duplex UHD Uniboot, 0.5 m In-Line Fanout, 2 m in length	FP3LUMF002M	FP4LUMF002M	FPSLUMF002M
MPO-12(12f) Female to 6 x LC Duplex UHD Uniboot, 0.5 m In-Line Fanout, 3 m in length	FP3LUMF003M	FP4LUMF003M	FPSLUMF003M
MPO-12(12f) Female to 6 x LC Duplex UHD Uniboot, 0.5 m In-Line Fanout, 5 m in length	FP3LUMF005M	FP4LUMF005M	FPSLUMF005M
Base8 Duplex for SR4 (QSFP+/QSFP2	B) Transceivers		
MPO-12(8f) Female to 4 x LC Duplex UHD Uniboot, 0.5 m In-Line Fanout, 2 m in length	FP3LU4F002M	FP4LU4F002M	FPSLU4F002M
MPO-12(8f) Female to 4 x LC Duplex UHD Uniboot, 0.5 m In-Line Fanout, 3 m in length	FP3LU4F003M	FP4LU4F003M	FPSLU4F003M
MPO-12(8f) Female to 4 x LC Duplex UHD Uniboot,	FP3LU4F005M	FP4LU4F005M	FPSLU4F005M



### **FX CMP/R MPO Patch Cords**

MPO cords	ı	Fiber			Connector 1			Connector 2	Length in M		Fire Rating		Cable Type		Polarity
FP		3			MF			MF	005M		R		7		A
	3	OM3	M	M	MPO Base-12 (M)	М	M	MPO Base-12 (M)	005M to 100M	R	Riser	7	3mm Round Cord	Α	Type-A
	4	0M4	М	F	MPO Base-12 (F)	М	F	MPO Base-12 (F)		Р	Plenum			4	SR4/PSM4
	S OS2 4 M MPO Base-8 (M) 4 M MPO Base		MPO Base-8 (M)												
			4	F	MPO Base-8 (F)	4	F	MPO Base-8 (F)							

### FX CMP/R Hydra Assemblies

Hydra cords	ı	Fiber			Connector 1			Connector 2	Ler	ngth in M		Fire Rating		Cable Type		Polarity
FP		3			LD			MM		005M		R		7		A
	1	0M1	L	D	LC Duplex	M	M	MPO Base-12 (M)	005	M to 100M	R	Riser	7	3mm Round Cord	Α	Type-A
	3	0M3	L	С	LC Simplex	M	F	MPO Base-12 (F)			Р	Plenum			4	SR4/PSM4
	4	0M4	L	Α	LC/APC Duplex	4	M	MPO Base-8 (M)								
	S 0S2		L	В	LC/APC Simplex	4	F	MPO Base-8 (F)								
			S	D	SC Duplex											
	S C SC Simplex															
			S	Α	SC/APC Duplex											
			S	В	SC/APC Simplex											

### FX CMP/R Patch Cords

Patch cords	F	iber		Connector 1			Connector 2	Lengtl	ı in M		Fire Rating		Cable Type		Polarity
FP		3		LD			LD	00:	BM		R		2		X
	1	OM1	L D	LC Duplex	L	D	LC Duplex	005M t	o 100M	R	Riser	2	2mm Duplex Zip Cord	Χ	A/B (Cross)
	3	0M3	L C	LC Simplex	L	С	LC Simplex			Р	Plenum	3	3mm Duplex Zip Cord	S	A/A (Straight)
	4	0M4	L A	LC/APC Duplex	L	Α	LC/APC Duplex					4	2mm Simplex Cord		
	S	0S2	L B	LC/APC Simplex	L	В	LC/APC Simplex					5	3mm Simplex Cord		
			S D	SC Duplex	S	D	SC Duplex							_	
			S C	SC Simplex	S	С	SC Simplex								
			S A	SC/APC Duplex	S	Α	SC/APC Duplex								
			S B	SC/APC Simplex	S	В	SC/APC Simplex								
			F C	FC	F	С	FC								
			F A	FC/APC	F	Α	FC/APC								
			S 2	ST2	S	2	ST2								
			S T	ST	S	Т	ST								

### FX CMP/R Pigtails

Pigtail cords	Fiber	Connector		Cable type		Product Family		Packaging	Length in M
FT	3	LC		900		P		R12	2M
	1 0M1	L D LC Duplex	250	250u	P	Fusion pigtail	S01	Single Pack (for MPO only)	1M to 9M
	3 OM3	L C LC Simplex	900	900u	Г		R12	Rainbow 12 Pack	
	4 0M4	L A LC/APC Duplex	2MM	2mm Simplex Cord					
	S 0S2	L B LC/APC Simplex	3MM	3mm Simplex Cord					
		S D SC Duplex							
		S C SC Simplex							
		S A SC/APC Duplex							
		S B SC/APC Simplex							
		F C FC							
		F A FC/APC							
		S T ST							
		M M MPO Base-12 (M)							
		M F MPO Base-12 (F)							



### CMR/CMP Trunk Assemblies

FX MPO
Trunk, OM4,
MPO-12 (Male to Male),
Type-B, 1 x MPO-12 (12 fibers), 10 m, Mini-Distribution
4.8 mm (Double-Jacket), Erika Violet Jacket

### **FX MPO Trunk Assemblies**

Innovative performance with ingrained simplicity. Industry-leading low-loss MPO Trunks are the foundation of Easier, Faster and Better pre-terminated fiber connectivity solutions revolutionizing the data center.

### **Faster**

- Faster identification of fiber type with Erika Violet for OM4 Cable, Connectors and Adapters
- · Faster installation with pre-terminated solutions

### **Easier**

- · Easier installation with 3-flange real and default pulling eye
- Easier ordering with simple intelligent SmartPart Numbers
- Easier upgradability to 40G and 100G with MPO pre-term solutions

### **Better**

- Better architectural flexibility with high-performance 0.2 dB OM4 MPO connectors
- Better quality through exhaustive design validation against TIA standards
- Better contamination control with Data Center ready packaging



FX MPO
Trunk, OM3,
MPO-12 (Male to Male),
Type-B, 1 x MPO-12 (12 fibers), 10 m, Mini-Distribution
4.8 mm (Double-Jacket), Aqua Jacket

### **FX MPO Trunk Assemblies - Standard Performance**

Description	FX OM1	FX OM3	FX OM4	FX SM
Cable Performance				
IL Max. 850 nm/1300 nm (dB/Km)	3.5/1.2	3.25/1.0	3.0/1.0	-
IL Max. 1310 nm/1550 nm (dB/Km)	-	-	-	0.35/0.25
Fire Rating		Plei	num	
Cable Style	uMir	ni-Distributon and I	Mini-Distribution c	ables
Connector Performance - MPO-12				
IL Max. (dB)	0.5	0.35	0.2	0.75
Polish - RL Typ. (dB)	PC - 30	PC - 30	PC - 30	APC - 60
Fanout Length		0.5 m,	In-Line	
Connector Performance - MPO-24				
IL Max. (dB)	0.5	0.35	0.35	0.75
Polish - RL Typ. (dB)	PC - 30	PC - 30	PC - 30	APC - 60

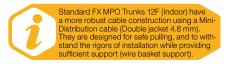


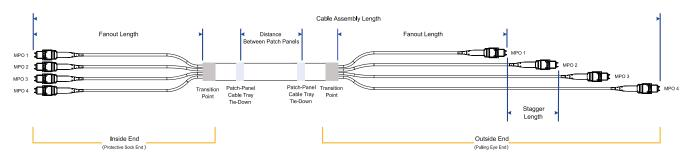


### **Pulling Eye Diameter**

Description	12-Fiber	24-Fiber	36-Fiber	48-Fiber	72-Fiber	96-Fiber	144-Fiber
Installation Diameter - MPO-12 (Total Connectors)	1	2	3	4	6	8	12
1 Connector per Bundle, 8 cm Bundle Stagger		19.5 mm					
2 Connectors per Bundle, 8 cm Bundle Stagger				25.4 mm	25.4 mm	25.4 mm	25.4 mm
3 Connectors per Bundle, 8 cm Bundle Stagger					30.0 mm	30.0 mm	30.0 mm
4 Connectors per Bundle, 8 cm Bundle Stagger						31.7 mm	31.7 mm
6 Connectors per Bundle, 8 cm Bundle Stagger							38.1 mm
One Bundle, No Stagger (in-line)	19.5 mm	25.4 mm	30.0 mm	31.7 mm	38.1 mm	41.9 mm	50.8 mm







### **FX CMR MPO Trunk Cables**

Length in M	OM1	ОМЗ	0М4	<b>0S2</b>	OS2/APC
MPO BASE-12	Female to MPC	BASE-12 Fem	ale		
10m	-	FM3MFB1010M	FM4MFB1010M	-	FMSMFB1010M
20m	-	FM3MFB1020M	FM4MFB1020M	-	FMSMFB1020M
30m	-	FM3MFB1030M	FM4MFB1030M	-	FMSMFB1030M
MPO BASE-12	(8f) Female to	MPO BASE-12 (	8f) Female		
10m	-	FM34FB1010M	FM44FB1010M	-	FMS4FB1010M
20m	-	FM34FB1020M	FM44FB1020M	-	FMS4FB1020M
30m	-	FM34FB1030M	FM44FB1030M	-	FMS4FB1030M

### **FX CMR/P MPO Trunk Cable Assemblies**

MP0 Trunks		Fiber		Connector		Gender		Polarity	F	iber Count	Length in M	Fir	re Rating		Cable Type		Fan-Out Geometry
FM		4		M		F		В		2	005M		Р		M		1
	3	0M3	4	MPO Base-8	М	Male to Male	Α	Type-A	1	12 Fiber	005M to 100M	R	Riser	١	Mini-Distribution 3.0mm	D	0.5 m x In-line
	4	OM4	M	MPO Base-12	F	Female to Female	В	Type-B	2	24 Fiber		Р	Plenum	Γ		Ε	1.0 m x In-line
	S	0S2			Ε	Male to Female			3	36 Fiber						F	1.5 m x In-line
					Р	Male to Open			4	48 Fiber						G	2.0 m x In-line
					R	Female to Open			6	72 Fiber						1	0.5 m x Staggered 80 mm - 1 conn.
									8	96 Fiber						2	0.5 m x Staggered 80 mm - 2 conn.
									D	144 Fiber						3	0.5 m x Staggered 80 mm - 3 conn.
																4 0.5 m x Staggered 80 mm - 4 c	
																6 0.5 m x Staggered 80 mm - 6 c	





### SFP+ Active Optical Cable/ Transceiver

Save money without compromising speed or system performance with Belden's Active Optical Cable (AOC) and Optical Transceiver. Achieve high coupling efficiency of ~60%, high yield and low power consumption with these reliable solutions. A customized connectivity solution using Belden's fiber optic products will provide what you need to drive higher speeds and improve data connectivity while reducing operating costs.



### **Benefits**

- Lower-cost solution when compared to traditional fiber installation
- Works with most major brands of networking equipment
- · Lower total cost of ownership



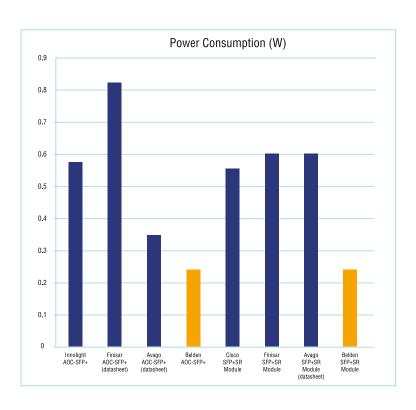
### **Features**

- Low power consumption
  - < 0.3 W per Transceiver
  - < 0.6 W for AOC
- Low-cost proprietary light coupling and assembly
- Easy-release pull tabs



### **Key Applications**

- InfiniBand (SDR, DDR, QDR, FDR-10)
- 10G Ethernet
- Fibre channel (10GFC)
- Top-of-rack switching
- Storage area networks







### **Ordering Information**

To use the configuration matrices, make a selection from each category and combine to form a custom part number. See examples below.

Active	Opti	cal Cable	•									er example from ion shown below:	4	AS+S+10G(	001	MLSO
Α		S+		S+		10		G	00	)1 <b>M</b>		L		S		0
FX AOC	In	side End	Oı	ıtside End		ormance/ plication	Co	ompatibility		gth & asure		Flammability	T	emperature Range		Jacket Color
	S+	SFP+	S+	SFP+	10	10G	G	Generic	001M	1 m	L	LSZH	S	Standard	0	Orange
							1	Cisco	003M	3 m	Р	Plenum	3	(0°C - 70°C)		
									005M	5 m						
									M800	8 m						
									010M	10 m						
									020M	20 m						
									100M	100 m						
									150M	150 m						

Optic	cal Transceive	er									mple from own below:	MS+100	300MS-S1
	М		S+		10		G	30	00M		S		-S1
	FX Module	In	side End	_	ormance/ plication	Co	mpatibility	Re	ach	Tem	perature Range	U	nit per Pack
М	Multimode	S+	SFP+	10	10G	G	Generic	300M	300 m		Standard	-S1	1 unit pack
IVI	Module					1	Cisco			5	(0°C-70°C)	-B10	10 unit pack
		-										-B20	20 unit pack









### Workstation

### Section Table of Contents

Workstation	
Fiber Express® Workstation Connectivity	50-55
FX Multi Box (M-Box), MDVO Multimedia Outlet Box and Multi-User Outlet Box	50-51
KeyConnect Square Faceplates	52-53
KeyConnect & MDVO Fiber Adapter Modules	54
FX Secure/Keyed LC System	55
Fiber <i>Express</i> ® Field Termination	56-57
FX Brilliance Universal Connectors	56
FX Brilliance Universal Installation Kits and Accessories	57
Fiber Express® Fusion Splice-on Connectors	58-59









FWSWBF04SB, FX W-Box, 4 x SC/APC Simplex



FW3MBP06LD, FX M-Box Pre-Term, 6 x LC Duplex, 1 MPO-12(f), OM3

### Fiber Express® Workstation Connectivity

### FX Multi Box (M-Box) and MDVO Multimedia Outlet Box

Strategically placed connectivity through overt design. Compact low-port count field-term or pre-term distributed consolidation points minimizing installation time by maximizing trunk capacity.

### **Faster**

· Faster installation with a variety of surface mount options

### Fasie

- · Easier distribution of low port count connectivity and breakouts with self-contained designs
- Easier field-termination with easily accessible consolidation points

### Bettei

· Better options for pre-term and field-term including splicing

### FX Wall Box (W-Box)

Protect and manage field-terminated fiber within a compact easily mounted termination box supporting both Mechanical Splice and Fusion Splice termination techniques.

		Belden Pa	art Number	
Description	OM3 Aqua	OM4 Erika Violet	0S2 Blue	OS2/APC Green
FX Wall-Box, 1x SC Simplex	_	_	FWSWBF01SC	FWSWBF01SB
FX Wall-Box, 2x SC Simplex	_	_	FWSWBF02SC	FWSWBF02SB
FX Wall-Box, 4x SC Simplex	-	-	FWSWBF04SC	FWSWBF04SB

### FX Multi Box (M-Box)

Extremely compact, the feature rich M-Box is ideally suited for floor box and consolidation point applications. Supporting pre-terminated MPO-12(f) connectivity with an integrated fanout to LC, 1G and 10G Ethernet can be quickly deployed and re-deployed eliminating field termination. When the need arises additional versions of the M-Box are fully equipped to handle and protect field termination including both mechanical splice and pigtail fusion splicing techniques.

	Belden Part Number				
Description	OM3 Aqua	OM4 Erika Violet	OS2 Blue	OS2/APC Green	
FX Multi-Box Pre-Term MPO-12(f) to 6 x LC Duplex	FW3MBP06LD	FW4MBP06LD	FWSMBP06LD	FWSMBP06LA	
FX Multi-Box Field-Term, (with Pigtails)	FW3MBS06LD	FW4MBS06LD	FWSMBS06LD	FWSMBS06LA	
FX Multi-Box Field-Term, (without Pigtails)	FW3MBF06LD	FW4MBF06LD	FWSMBF06LD	FWSMBF06LA	



### **MDVO Multimedia Outlet Box**

The MDVO Multimedia Outlet Box brings unique versatility for multimedia work area installations. The box design provides cable management and helps maintain cable bend radius. The low profile design and side-entry of the outlet box offers better protection for patch cords. The outlet box can accept up to six MDVO-style modules or three SC Duplex footprint adapters. The MDVO Multimedia Outlet Box can be mounted directly on the wall or attached to standard electrical boxes. Included with the MDVO Multimedia box are three 1-port SC Duplex footprint mounting bezels and three 2-port MDVO adapters.

Description	Belden Part Number  Almond White	
Description		
MDVO Multimedia Outlet Box, 6-Port	A0643206	A0643207

<sup>\*</sup>See the Belden copper catalog for a larger selection.



### Multi-User Outlet Box, MDVO Fiber Adapter Modules, KeyConnect Fiber Adapter Modules and Standard Duplex Fiber Adapters

### **Multi-User Outlet Box**

The Multi-User Outlet Box is a versatile box that can be used in many different applications. The outlet box can accommodate up to 24 connections of any type: UTP, fiber or coax. The outlet box is ideal for use as a multi-user telecommunications assembly, or simply as a high-density multimedia telecommunications outlet. The Multi-User Outlet Box can also be used as a wall mounted patch panel in confined areas, such as shallow rooms and cabinets.

Description		Belden Part Number	
Description	Almond	Elec. White	Black
Multi-User Outlet Box, 24-MDVO Ports (Empty)	AX100220	AX100221	AX100222
Multi-User KeyConnect 12-Port Adapter Strip	-	-	AX104615
Multi-User MDVO 12-Port Adapter Strip	-	-	AX100223



AX100222, Multi-User Outlet Box (shown here with optional modules)





### Fiber Express® Workstation Connectivity

### **KeyConnect Square Faceplates**

Belden's new faceplate (86x86) range to complete IBDN® workstations quickly and efficiently, with the added benefit of installation flexibility, and uniform aesthetics.

### Plenty of Choice for Maximum Flexibility

- The Belden faceplate range offers a choice of five faceplates, and two styles.
- The faceplates are capable of accepting category jacks, fiber adapters and multi-media modules in keystone style.
- These new faceplates can be either wall-mounted on an appropriate wall back box or underfloor mounted in floor faceplates and are available in Electric White color.

### **Durability and Reliability**

- All Belden faceplates are designed to provide maximum durability, protection and reliable performance.
- They feature a sturdy design for impact resistance, made from the best quality ABS.
- They include a shutter to protect modules from dust and debris and provide optimum performance, density and durability, while inserts and adapters are easily released for further configurations.
- Label windows are situated at the top part of the faceplates, so that the cords do not block the labels.
- This facilitates easy identification, avoiding labels at the bottom where they could not easily be seen after installation.





Description	Part Number		
KeyConnect Square Faceplates			
Premium Two Piece Faceplate/Almond			
KeyConnect Tilted Single Faceplate – Fiber 86 x 86 x 37.7	AX104447F		
KeyConnect Tilted Double Faceplate – Fiber 86 x 86 x 37.7 AX104448F			

### **KeyConnect Tamper Resistant Faceplates**

Faceplate Kit, KeyConnect-Style/White	
4-port, single-gang with locking cover patch cord seal and wall gasket (dust and water resistant)	AX104687
4-port, single-gang with locking cover (secure outlet)	AX104688
Secure screw driver bit (Drilled Spanner 1/4")	AX104689

Description		Part Number		
Description	White	Black	Gray	
MDVO Faceplates and Inserts				
6c Faceplates				
Single Gang, Single Aperture	NN01520	NN01532	NN01544	
Single Gang, Dual Aperture	NN01521	NN01533	NN01545	
Double Gang, Quad Aperture	NN01522	NN01534	NN01546	
6c Inserts				
Shuttered Adapter, 1 Port Flush, KeyConnect	NN01525	NN01537	NN01549	
Shuttered Adapter, 1 Port Angled, KeyConnect	NN01526	NN01538	NN01550	
Blank Insert, 1 Port	NN01527	NN01539	NN01551	
Euromod Faceplates				
Single Gang, 50 x 50 mm Aperture	NN01523	NN01535	NN01547	
Double Gang, 50 x 100 mm Aperture	NN01524	NN01536	NN01548	
Euromod Inserts				
Shuttered Adapter, 1 Port Flush, KeyConnect	NN01528	NN01540	NN01552	
Shuttered Adapter, 1 Port Angled, KeyConnect	NN01529	NN01541	NN01553	
Blank Insert, 12.5 x 50 mm	NN01530	NN01542	NN01554	
Blank Insert, 25 x 50 mm	NN01531	NN01543	NN01555	





AX104688 KeyConnect Tamper-Resistant Faceplate with locking cover

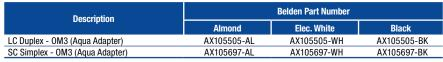




### Fiber Express® Workstation Connectivity

### **KeyConnect & MDVO Fiber Adapter Modules**

### **MDVO Fiber Adapter Modules**



All MDVO Adapter Modules listed above come in quantities of 25 per package

Please contact Belden for any help configuring/validating SmartPart Numbers or for any other custom Engineered solutions



OM4 MDVO Adapter Module with LC Keyed Red Adapter, White Holder

### **KeyConnect Fiber Adapter Modules**

Description	Belden Part Number			
Description	Almond Elec. White Bla			
LC Duplex - OM3 (Aqua Adapter)	AX104937	AX104938	AX104939	
LC Duplex - OM4 (Erika Violet Adapter)	AX105641-AL	AX105641-EW	AX105641-BK	
SC Simplex OM1 (Beige Adapter)	AX102683	AX102684	AX102685	
SC Simplex - OM3 (Aqua Adapter)	AX105643-AL	AX105643-EW	AX105643-BK	
ST- Metal	AX102242	AX102243	AX102244	

All KeyConnect Adapter Modules listed above come in quantities of 25 per package

Please contact Belden for any help configuring/validating SmartPart Numbers or for any other custom Engineered solutions



KeyConnect Adapter, LC Duplex, OM3 (Aqua Adapter), Black Holder

### **Standard Duplex Footprint Fiber Adapters**

	Belden Part Number			
Description	OM3 Aqua	OM4 Erika Violet	OS2 Blue	OS2/APC Green
SC Duplex, Flangeless	AX105691-B25	AX105692-B25	AX105002-B25	AX105646-B25
SC Duplex w/Shutters, Flangeless	_	_	AX105693-B25	AX105694-B25

 $\label{lem:connectivity} \textbf{Refer to the Belden copper catalog for a larger selection of work station connectivity options.}$ 





### Fiber*Express®* Secure/ Keyed LC System

### **FX Secure/Keyed LC System**

The FX Secure/Keyed LC System allows for physical segregation of network segments in secure fiber cabling infrastructures. All Secure/Keyed LC products are available with 12 different keying options each carrying a different color to facilitate network administration. The keying detail inside the connector is highly tamper-resistant and cannot be reproduced inside a standard LC connector to violate the network security. All products comply with the FOCIS 10 standard and optical performance exceeds all industry standards for SFF connectors.

The Secure/Keyed LC Adapter Modules, Frames, Cassettes and Adapter Strips can be used in all mounting hardware for workstation area, Consolidation Point or Telecom Room applications. The Secure/Keyed LC FX Manager Modules can be used in 19- and 23-inch FX Manager Shelves to provide a high-density management system.

The Secure/Keyed LC FX Ultra Frames and Cassettes can be used with the FX UHD Rack and FX Ultra Wall-mount Patch Panels to provide an Ultra high-density patching system that is easy to deploy, operate and maintain, while ensuring maximum uptime, uninterrupted availability and superior performance.

The Secure/Keyed LC Patch Cords and Pigtails are offered in Multimode 62.5  $\mu$ m (OM1), laser-optimized 50  $\mu$ m (OM3 and OM4) and Singlemode (OS2) for the most demanding network performance.

The Secure/Keyed LC Brilliance Universal Field Installable Connectors are available in Multimode 50  $\mu$ m laser-optimized (OM4, OM3 compatable) and Singlemode (OS2) fiber versions.



FX Secure/ Keyed LC System

### FX Secure/Keyed LC System

Description	Splices
LC Key1	Red
LC Key2	Green
LC Key3	Yellow
LC Key4	Black
LC Key5	Orange
LC Key6	Blue
LC Key7	Violet
LC Key8	Rose
LC Key9	Aqua
LC KeyA	Brown
LC KeyB	Slate
LC KeyC	White

For additional details, please refer to the Secure/Keyed LC System Product Bulletin PB275.









### **FX Brilliance Universal Connectors**

Brilliant in design and universal in implementation, FX Brilliance Universal no-epoxy, no-polish, no-crimp field-installable connectors make fiber field termination faster, easier and better with our industry-leading design.

### **Faster**

- Faster fiber termination in as few as 5 seconds
- · Faster installation proficiency through simple termination technique
- Faster 250 µm direct installation eliminating break-out kits

### **Easier**

- · Easier with no epoxy or polishing
- · Easier no-crimp design
- · Easier with duplex clips to hold TX/RX pairs together

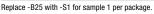
### **Better**

- Better termination yield with integrated VFL feedback
- Better universal cable support for 250 μm, 900 μm, 2 mm Jacketed, 3 mm Jacketed
- Better universal fiber support for OM1, OM2, OM3, OM4 as well as OS2



Connector Performance	Maximum Insertion Loss	Typical Insertion Loss	Return Loss
Multimode	0.5 dB	0.2 dB	25 dB
Singlemode UPC	0.5 dB	0.3 dB	50 dB
Singlemode APC	0.5 dB	0.3 dB	60 dB

Description		Belden Part Number	
Description	Multimode, OM1	Multimode, OM3/OM4 - Aqua	Multimode, OM4 - Erika Violet
LC with 900 µm Boot, 25 per package	AX105200-B25	AX105202-B25	AX105252-B25
SC with 900 µm Boot, 25 per package	AX105205-B25	AX105207-B25	AX105253-B25
ST with 900 µm Boot, 25 per package	AX105210-B25	AX105212-B25	AX105254-B25





		Belden Par	t Number	
Description	Singlemode, OS2		Singlemode, OS2/APC	
	1 per package	25 per package	1 per package	25 per package
LC with 900 µm Boot	AX105203-S1	AX105203-B25	-	_
SC with 900 µm Boot	AX105208-S1	AX105208-B25	AX105209-S1	AX105209-B25
ST with 900 µm Boot	AX105213-S1	AX105213-B25	-	_

FX Brilliance Universal includes a boot for 900 µm Tight Buffered fiber. Boots for 2 mm/3 mm Jacketed fiber are sold separately.



Description	Belden Part Number
250 µm Boot, 25 per package	FXBUB0250B25N
2 mm Jacketed Boot, 25 per package	AX105214-B25
3 mm Jacketed Boot, 25 per package	AX105215-B25

Description	Belden Part Number			
LC Duplex Clip (Black), 25 per package	FXBUCLLDB25N			
SC Duplex Clip (Black), 25 per package	FXBUCLSDB25N			



### **FX Brilliance Universal Installation Kits and Accessories**

### Improve Installer Comfort, Repeatability and Performance

Although termination of the FX Brilliance Universal connector can be done with no specialized tools, installation kits are available with all the tools necessary to prepare the fiber as well as to provide a stable work platform to achieve optimal installation results.

### **FX Brilliance Installation Kit**

Description	Belden Part Number
Precision Installation Kit (Basic Kit, Fiber Preparation Tools, Precision Cleaver and Visual Fault Locator)	AX104271

### **FX Brilliance Accessories**

Description	Belden Part Number
Precision Cleaver	AX104286
Precision Cleaver Replacement Blade (for FC-7 cleaver)	AX104293
Precision Cleaver Replacement Blade (for FC-7R cleaver)	AX104593
Support Handle with Adapters	AX104276
Support Handle LC Adapter	AX104289
Support Handle SC Adapter	AX104290
Support Handle ST Adapter	AX104291
Visual Fault Locator (VFL-250) with Adapter Cords	AX104283
Visual Fault Locator (VFL-125) LC-LC Adapter Cord	AX203567
Visual Fault Locator (VFL-125/250) LC-SC Adapter Cord (valid for ST also)	AX203568
Visual Fault Locator (VFL-250) SC-SC Adapter Cord (valid for ST also)	AX203569
Visual Fault Locator (VFL-125) LC-SC/APC Adapter Cord & Support Handle SC/APC Adapter	AX203895
Visual Fault Locator (VFL-250) SC-SC/APC Adapter Cord & Support Handle SC/APC Adapter	AX203930
Fiber/Cable Stripper	AX103151
Pen Marker	AX104279
Refurbishing Materials (80 alcohol wipes and a black pen marker)	AX100951
Safety Glasses	AX104282
Scissors	AX104280
Tweezers	AX104278
Waste Bottle	AX104281

### Ensure Durable Rugged Installation on 250 µm Fiber

Field Breakout kits are available to provide a durable 900 µm coating for 250 µm fibers to ensure optimal retention, flex and twist support without sacrificing the outdoor performance of loose-tube cables or the small diameter of mini-distribution cables.

### **FX Breakout Kits**

Description	Belden Part Number
Breakout Kit for 2.0 mm Subunits, 6-fiber, 1-Pack	AX101100
Breakout Kit for 3.0 mm Subunits, 12-fiber, 1-Pack	AX101101
Breakout kit for 5.2 mm Subunits (Central Tube), 6-fiber, 1-Pack	AX104695
Breakout kit for 5.2 mm Subunits (Central Tube), 12-fiber, 1-Pack	AX104696



AX104271, Precision Installation Kit







When used with the VFL, a light can be seen through the clear window on the connector body until a fiber has been properly terminated





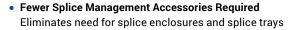




### Fiber*Express®*Fusion Splice-on Connectors

Belden's Fiber Express (FX) Fusion connectors enable splice-on technology. They combine the benefits of fusion splicing with the simplicity of a field-installable connector to expand your options for field-termination and improve installation performance and reliability over mechanical splice connectors. No crimping, polishing, or adhesives are required for termination, minimizing installation errors.

### **Benefits**





- Flexible Installations
  - Run exact length channels to eliminate cable shorts and excess slack
- Reliable Terminations
   Automated splicing tools consistently provide the highest quality termination
- Superior Technology and Affordable Quality
   A premium solution without the premium price

### **Features**

• Fiber Ferrule is Ready for Termination
Factory pre-cleaved and pre-cleaned fiber stub



- Better Insertion Loss and Return Loss Performance over Mechanical Splice Connectors
   Superior performance critical to support high-bandwidth/high-speed transmission to
   applications (25G, 40G and 100G)
- Robust Connector for Indoor and Outdoor Applications Meets TIA-568-D3 and GR-326/1081\*
- Compatible Splicer Accessories

  FX Fusion holders are compatible with industry leading fusion splicers







<sup>\*</sup>GR rating will be available in summer 2017.





### **Ordering Information**

To use the tailored SmartPart configuration matrices, make a selection from each category and combine to form a custom part number. See example(s) below.

### **FX Fusion Multimode Connectors**

Description	Belden Part Number						
Description	Mutlimode, OM1 - Beige	Mutlimode, OM3/OM4 - Aqua	Mutlimode, OM4 - Erika Violet				
LC with 900 µm Boot, 1/Pack	FT1LC900FS01	FT3LC900FS01	FT4LC900FS01				
SC with 900 µm Boot, 1/Pack	FT1SC900FS01	FT3SC900FS01	FT4SC900FS01				

### **FX Fusion Singlemode Connectors**

Description	Belden Part Number				
Description	Singlemode, OS2 - Blue	Singlemode, OS2/APC - Green			
LC with 900 µm Boot, 1/Pack	FTSLC900FS01	FTSLB900FS01			
SC with 900 µm Boot, 1/Pack	FTSSC900FS01	FTSSB900FS01			

### **FX ECX Splice Cassette Options**

Part number example from configuration shown below:

FT3LC900FS01

F	Т		3		LC		900		F		S01	
Field Ter	Field Termination		iber Type	Connector		Cab	le Type		Family		Packaging	
		1	OM1	LC	LC Simplex	900	Tight Buffer	F	Splice-On	S01	Single Pack	
		3	0M3	LB	LC/APC Simplex	2MM**	Jacketed					
		4	OM4	SC	SC Simplex							
		S	0S2	SB	SC/APC Simplex							

### **FX Fusion Accessories**

Description	Belden Part Number
Precision Tool Kit	FXFSTOPTK
Standard Tool Kit	FXFST0STK
Precision Cleaver	FXFSTOPCL
Standard Cleaver	FXFST0SCL
Splice Holder Family 1	FXFSSHFM1*
Splice Holder Family 2	FXFSSHFM2
Slitter for Jacketed Fiber	FXFST0SLT

<sup>\*</sup>FXFSSHFM1 Holder compatible with Fujikura 60S, Fujikura 70S, Sumitomo Q101, among many others. Visit www.belden.com/splice-on for more details.

### FiberExpress Field-Termination FX Fusion Configurator

Part number example from configuration shown below:

FXFSTOSTK

rusion Configurator configuration shown below:						below:	
FX	FS			TO	STK		
Fiber <i>Express</i>	Product Family			Product Type	Other Information		
	FS	FX Fusion	T0	Tools	SPL	Splicer Kit	
			SH	Splice Holder	PTK	Precision Tool Kit	
					PCL	Precision Cleaver	
					SLT Slitter for Jacketed Fiber		
					STK	Standard Tool Kit	
					SCL Standard Cleaver		
					FM1	Splice Holder Family 1	
					FM2	Splice Holder Family 2	



Our End-to-End Expertise. Your End-to-End Solution.



## Wall Mount Systems

### Section Table of Contents

Wall Mount Systems	
Fiber <i>Express</i> ® Wall Mount Systems	62-63
FX UHD Wall Mount	62-63
FX Ultra Wall Mount and Accessories	63-63
Fiber Express® In-Build Systems	64–65
In-Build Wall-Box	64-65





### Fiber Express® Wall Mount Systems



AX106818, FX UHD Stackable Wall Mount Patch Panel

### **FX UHD Wall Mount**

Clean, simple, lightweight wall mount unit that accepts all cassettes and frames from the FX UHD ecosystem. The FX UHD wall mount is a modular platform; A vertically stacked configuration creates an interconnect, while the patching spaces can be combined in a horizontal configuration to make a proper cross-connect. There are two separate compartments, one for the main service area (lockable) and one for the patching space. Ideal for MDUs and Passive Optical LAN applications.

### **FX Ultra Wall Mount and Accessories**

Resolute protection while maintaining the utmost adaptability. Complete selection of fiber enclosures provides effortless security and protection while leveraging both the flexibility and density of the FX UHD frames and cassettes.



- · Faster installation with easy access and lightweight housing
- Faster installation with pre-terminated cassettes

### **Easier**

- · Easier configuration with FX UHD and FX Ultra modules in LC, SC and ST
- Easier security with optical door lock
- Easier expansion with stackable design

### Better

- Better with support for Pre-Term and Field-Term including splicing
- Better management with independent doors for trunk and patching sides
- Better density with up to 36 LC Duplex ports



AX103928, FX Ultra Stackable Wall Mount Patch Panel



AX103930, FX Ultra Wall Mount Splice Enclosure



AX103928 and AX103932, FX Ultra Wall Mount Patch Panel with Spacer



FX Ultra Splice Trays



### **FX UHD Wall Mount**

Description	Belden Part Number
FX UHD Wall Mount Patch Panel, Black	AX106817
FX UHD Wall Mount Patch Panel, Gray	AX106818

4 cassettes; 4 frames; 48 fibers (SC, SCD, ST, LCD); 4 FXU Fusion Trays, 8-inch (AX103912)



### **FX Ultra Wall Mount**

Description	Number of Module Bays	Splice Trays	Belden Part Number	
Stackable Wall Mount Patch Panel, Black	2	2 x 8" (Up to 48-Splices)	AX103928	
Stackable Wall Mount Splice Enclosure	0	4 x 10" (Up to 144-Splices)	AX103930	

Splice trays sold separately

### **FX Ultra Splice Trays**

Description	Splices per Tray	Belden Part Number
8" Splice Tray	24	AX103912
10" Splice Tray	36	AX103913

All splice trays accommodate 2.5 mm OD single fiber splice protectors up to 80 mm in length or part number FXFUHS900AB25

### **FX Ultra Wall Mount Accessories**

Description	Belden Part Number
2-inch Spacer, Black	AX103932
Door Lock Kit	AX103934





### Fiber Express® In-Build Systems

### **In-Build Wall-Box**

- Data module of hybrid cabinets for home distribution systems. IP20 / IK05
- Welded frame from 1 mm thick sheet steel combined with plastic PEHD 8 mm
- Frame door combined with steel of 1 mm thickness and plastic PP-H 1,5 mm
- Designed enabling WiFi supported devices
- Hybrid key-connect design with Keystone CAT5e/6/6A Jacks, OFC Keystone SC/APC DX LC/APC adapters and Other Keystone multi-media connectivity





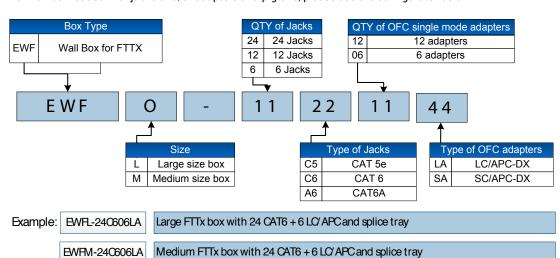


### **Ordering Information**

For empty box, the part numbers are:

EWF-FTTX-L	Large Empty Wall-Box (H1100xW396xD131mm)
EWF-FTTX-M	Medium Empty Wall-Box (H500 x W500 x D110mm)

For wall box loaded with jacks and/or adapters and pigtails, please use the configurator below:











# **Optical Fiber Cables**

### Section Table of Contents

Optical Fiber Cables	
Belden Optical Fiber Cables	68
Fiber Types	69
Universal Central Loose Tube Cable with Rodent Protection, Single Jacket	70-71
Universal Mini-Breakout	72-73
Belden Warranties and Certification	74–75






### Belden Optical Fiber Cables

### **Reduce Complexity and Increase Flexibility**

Today's advanced networks are diverse and almost always complex. The right way ahead is to future-proof these networks and to take precautions to protect them against anything that will create problems, damage or disruption. That means matching the right hardware with the right cabling to guarantee performance — and that means choosing fiber optic cable. Optical fiber cables offer many benefits: high bandwidth and transmission speed, the potential for network growth, extended reach, fault tolerance, greater data security and support for Gigabit and multi-Gigabit protocols and networked applications.

Involved in the development of optical fiber components for over 40 years, Belden is a leading supplier of high-quality, cost-effective optical fiber cabling systems. Belden's fiber cabling range is the culmination of our experience and expertise in a variety of applications, including data centers, premise and campus network backbone infrastructures, fiber-to-the-desk (FTTD) applications, horizontal and centralized cabling systems. Belden's fiber cables are designed to offer reduced complexity, increased flexibility, and rapid installation for maximum cost effectiveness.

This catalog will provide you with comprehensive information about our optical fiber cabling portfolio – from buffered fiber cables right through to central and multi loose tube variations for several applications. The upcoming pages contain all the key technical data and ordering information about the products to help you with configuring the right fiber backbone for your next mission critical application.





### Fiber Types

### **Tight Buffer Optical Characteristics**

European Part Number Coding, Position 5	Fiber-Type	Mode-Field/ Cladding Diameter (μm)	Wave-length (nm)	Attenuation Average/max. (dB/km)	Dispersion (ps/nm-km)	PMD (ps/km)	Cable Cut-off Wave-length (nm)	Min. Bending Radius (mm)
Characteristic	s (cabled) Si	ingle-Mode • M	atched-Clade	ded Optical Fi	bers accordii	ng to ITU		
Α	9/125 G.657A1 OS2	$8.9 \pm 0.4$ 125.0 ± 0.3	1310 1550 1625	0.35/0.4 0.21/0.3 0.24/0.4	≤ 3.5 ≤ 18.0	≤ 0.2 <sup>A</sup>	≤ 1260	10
F	9/125 G.657A2 OS2	$8.9 \pm 0.4$ $125.0 \pm 0.3$	1310 1550 1625	0.35/0.4 0.21/0.3 0.24/0.4	≤ 3.5 ≤ 18.0	≤ 0.2 <sup>A</sup>	≤ 1260	7.5
ı	9/125 G.657B3 OS2	$8.8 \pm 0.4$ $125.0 \pm 0.3$	1310 1550 1625	0.35/0.4 0.22/0.3 0.24/0.4	≤ 3.5 ≤ 18.0	≤ 0.2 <sup>A</sup>	≤ 1260	5.0

European Part Number Coding, Position 5	Fiber-Type	Core/Cladding Diameter (µm)	Wave-length (nm)	Attenuation Average/max. (dB/km)	Bandwidth (MHz/km)		ance (m)	Num. Apert. (μm)	Min. Bending Radius (mm)
Characteristi	cs (cabled) Mı	ulti-Mode • Gr	aded-Index O	ptical Fibers	according to	IEC 60	793		
1	62.5/125 OM1	62.5 ± 2.5 125.0 ± 1.0	850 1300	2.7/3.2 0.6/1.1	≥ 200 ≥ 600	275 550	33 300	0.275 ± 0.015	25
2	50/125 OM2	50.0 ± 2.5 125.0 ± 1.0	850 1300	2.4/3.0 0.7/1.0	≥ 500 ≥ 500	600 600	82 300	0.200 ± 0.015	25
3	50/125 OM3	50.0 ± 2.5 125.0 ± 1.0	850 1300	2.5/3.0 0.5/1.0	≥ 1500 ≥ 500	900 550	300 300	0.200 ± 0.015	25
D	50/125 OM3 Flex	50.0 ± 2.5 125.0 ± 1.0	850 1300	2.5/3.0 0.5/1.0	≥ 1500 ≥ 500	900 550	300 300	0.200 ± 0.015	7.5
6	50/125 OM4	50.0 ± 2.5 125.0 ± 1.0	850 1300	2.5/3.0 0.5/1.0	≥ 6000 ≥ 500	900 550	550 300	0.200 ± 0.015	25
E	50/125 OM4 Flex	50.0 ± 2.5 125.0 ± 1.0	850 1300	2.5/3.0 0.5/1.0	≥ 6000 ≥ 500	900 550	550 300	0.200 ± 0.015	7.5

### **Loose Tube Optical Characteristics**

European Part Number Coding, Position 5	Fiber-Type	Mode-Field/ Cladding Diameter (µm)	Wave-length (nm)	Attenuation average/max. (dB/km)	Dispersion (ps/nm-km)	PMD (ps/km)	Cable Cut-off Wave-length (nm)
Characteristics	(cabled) Single	-Mode • Matche	ed-Cladded Opt	ical Fibers acco	ording to ITU		
8	9/125 G.652D OS2	9.2 ± 0.4 125.0 ± 0.7	1310 1550	0.32/0.40 0.19/0.22	≤ 3.5 ≤ 18.0	≤ 0.2 <sup>A</sup>	≤ 1260
7	9/125 G.655 C & D	8.4 ± 0.6 125.0 ± 1.0	1550	0.25/0.30	3.5 – 8.5	≤ 0.1 <sup>A</sup>	≤ 1260

European Part Number	Core/ Wave- Attenuation Bandwidth Fiber-Type Cladding Diameter length average/max.		Bandwidth (MHz/km)	Ethernet Performance (m)		Num. Apert.	Num. Apert.		
Coding, Position 5		(μm)	(nm)	(dB/km)	(WITZ/KIII)	1 GBE	10 GBE	(μm)	(µm)
Characteristics	(cabled) Multi-	Mode • Graded-	Index O	ptical Fibers ac	cording to IEC	60793			
1	62.5/125 OM1	62.5 ± 2.5 125.0 ± 1.0	850 1300	2.7/3.2 0.6/1.1	≥ 200 ≥ 600	275 550	33 300	$0.275 \pm 0.015$	1.495 1.490
2	50/125 OM2	50.0 ± 2.5 125.0 ± 1.0	850 1300	2.4/3.0 0.7/1.0	≥ 500 ≥ 500	600 600	82 300	0.200 ± 0.015	1.481 1.476
3	50/125 OM3	50.0 ± 2.5 125.0 ± 1.0	850 1300	2.5/3.0 0.5/1.0	≥ 1500 ≥ 500	900 550	300 300.	0.200 ± 0.015	1.482 1.477
6	50/125 OM4	50.0 ± 2.5 125.0 ± 1.0	850 1300	2.5/3.0 0.5/1.0	≥ 6000 ≥ 500	900 550	550 300	0.200 ± 0.015	1.482 1.477

Note A: Link design value





### Universal Central Loose Tube Cable with Rodent Protection, Single Jacket

**GUSN, GUSL, GURN, GUVN** 

A/I-DQ(ZN)BH



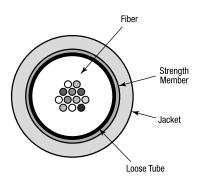
### **Applications**

- · For outdoor and indoor use in structured (data) wiring systems such as campus backbone
- · Easy to install in ducts, tunnels and trenches by means of compressed air or pulling wire
- · Suitable for direct burial

### **Features & Benefits**

- Available in sizes from 2 to 24 fibers
- Jelly filled (non-dripping and silicon-free) loose tube with primary coated optical fibers (Ø  $250 \pm 15 \mu m$ )
- Full dielectric construction, no grounding required
- Rodent protected by means of Glass Yarn Strength Elements
- · Length marking in meters for easy determination of the cable length


### **Cross Section**



### **Specifications**

IEC 60794-1-2	
Crush Resistance (E3):	15 kN/m
Min. Bend Radius dynamic (E6):	15 x Ø
Min. Bend Radius static (E11):	10 x Ø
Min. Bend Radius fibers:	25 mm
Temperature Range (F1):	
<ul><li>Transport/Storage</li></ul>	-30°C to +70°C
- Installation	-5°C to +50°C
<ul><li>Operation</li></ul>	-30°C to +70°C
Watertightness (F5):	Pass
Other	
Flame Retardant:	
– GUSN, GURN, GUVN	IEC 60332-1
- GUSL	IEC 60332-3-25
Halogen Free:	IEC 60754-1
Non Corrosive:	IEC 60754-2
Smoke Density:	IEC 61034-2

### Our End-to-End Expertise. Your End-to-End Solution.



### Characteristics

Loose Tube	Fiber Count	Diameter (mm)	Weight (kg/km)	Tensile Strength (short term) N	Tensile Strength (permanent) N	Fire Load (kJ/m)
IEC 60794-1-2				E1	E1	
GUSN*xx	2 to 24	5.8	37	1500	700	550
GUSL*xx	2 to 24	6.5	47	1500	700	580
GURN*xx	2 to 24	7.1	55	3500	1750	755
GUVN*xx	2 to 24	7.8	67	5000	2500	928

### **Ordering Information**

Ordering Information							
Fiber Type/Count	2	4	6	8	12	16	24
GUSN							
62.5/125-0M1	GUSN102	GUSN104	GUSN106	GUSN108	GUSN112	GUSN116	GUSN124
50/125-0M2	GUSN202	GUSN204	GUSN206	GUSN208	GUSN212	GUSN216	GUSN224
50/125-0M3	GUSN302	GUSN304	GUSN306	GUSN308	GUSN312	GUSN316	GUSN324
50/125-0M4	GUSN602	GUSN604	GUSN606	GUSN608	GUSN612	GUSN616	GUSN624
9/125 ITU G.652D	GUSN802	GUSN804	GUSN806	GUSN808	GUSN812	GUSN816	GUSN824
9/125 ITU G.655 C & D	GUSN702	GUSN704	GUSN706	GUSN708	GUSN712	GUSN716	GUSN724
GUSL							
62.5/125-0M1	GUSL102	GUSL104	GUSL106	GUSL108	GUSL112	GUSL116	GUSL124
50/125-0M2	GUSL202	GUSL204	GUSL206	GUSL208	GUSL212	GUSL216	GUSL224
50/125-0M3	GUSL302	GUSL304	GUSL306	GUSL308	GUSL312	GUSL316	GUSL324
50/125-0M4	GUSL602	GUSL604	GUSL606	GUSL608	GUSL612	GUSL616	GUSL624
9/125 ITU G.652D	GUSL802	GUSL804	GUSL806	GUSL808	GUSL812	GUSL816	GUSL824
9/125 ITU G.655 C & D	GUSL702	GUSL704	GUSL706	GUSL708	GUSL712	GUSL716	GUSL724
GURN							
62.5/125-0M1	GURN102	GURN104	GURN106	GURN108	GURN112	GURN116	GURN124
50/125-0M2	GURN202	GURN204	GURN206	GURN208	GURN212	GURN216	GURN224
50/125-0M3	GURN302	GURN304	GURN306	GURN308	GURN312	GURN316	GURN324
50/125-0M4	GURN602	GURN604	GURN606	GURN608	GURN612	GURN616	GURN624
9/125 ITU G.652D	GURN802	GURN804	GURN806	GURN808	GURN812	GURN816	GURN824
9/125 ITU G.655 C & D	GURN702	GURN704	GURN706	GURN708	GURN712	GURN716	GURN724
GUVN							
62.5/125-0M1	GUVN102	GUVN104	GUVN106	GUVN108	GUVN112	GUVN116	GUVN124
50/125-0M2	GUVN202	GUVN204	GUVN206	GUVN208	GUVN212	GUVN216	GUVN224
50/125-0M3	GUVN302	GUVN304	GUVN306	GUVN308	GUVN312	GUVN316	GUVN324
50/125-0M4	GUVN602	GUVN604	GUVN606	GUVN608	GUVN612	GUVN616	GUVN624
9/125 ITU G.652D	GUVN802	GUVN804	GUVN806	GUVN808	GUVN812	GUVN816	GUVN824
9/125 ITU G.655 C & D	GUVN702	GUVN704	GUVN706	GUVN708	GUVN712	GUVN716	GUVN724
GUSN • GURN • GUVN							
Std. plywood reel (non-returnable)		Ø 80	00 x 475 mm, Weight	7.65 kg and Ø 1000 x	530 mm, Weight 18.0	0 kg	
Std. delivery length			2100 :	± 100 m and 4100 ±	100 m		

### **Fiber Color Coding**

No.	
1	Red
2	Natural
3	Yellow
4	Blue

No.		
5	Green	
6	Violet	
7	Brown	
8	Black	
	•	

No.	
9	Orange
10	Turquoise
11	Pink
12	White

No.	
13	Red + ring
14	Natural + ring
15	Yellow + ring
16	Blue + ring

No.	
17	Green + ring
18	Violet + ring
19	Brown + ring
20	Grey + ring

No.	
21	Orange + ring
22	Turquoise + ring
23	Pink + ring
24	White + ring





### Universal Mini-Breakout



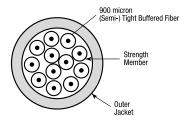
### **Applications**

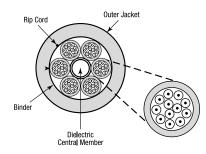
- Structured (premises) wiring systems: campus and/or building backbone (riser) and/or horizontal cabling
- Support all computer network applications such as FDDI, Gigabit Ethernet and ATM
- Easy to install in ducts, tunnels and trenches. Not recommended for direct burial

### **Features & Benefits**

- Available in sizes from 2 to 72 fibers
- 900 µm buffered fiber allows for use of field-installable connectors
- Semi-tight buffered optical fibers are easily strippable
- · Length marking in meters for easy determination of the cable length
- Full dielectric construction, no grounding required
- These cables are halogen-free (= FRNC and LSNH) and watertight and therefore suitable for internal and external use. Consequently splicing can be avoided and the installation gets more cost-effective.

### **Cross Section**





### **Specifications**

IEC 60794-1-2	
Crush Resistance (E3):	4 kN/m
Min. Bend Radius dynamic (E6):	20 x Ø
Min. Bend Radius static (E11):	15 x Ø
Min. Bend Radius fibers:	25 mm
Temperature Range (F1):  - Transport/Storage  - Installation  - Operation	-30°C to +70°C -5°C to +50°C -30°C to +70°C
Watertightness (F5):	Pass
Stripping (E5), Semi-Tight:  — Secondary coating  — Primary and Secondary	> 30 cm > 10 mm
Stripping (E5), Tight:  - Secondary coating  - Primary and Secondary  Other	> 10 cm > 10 mm
Flame Retardant:	IEC 60332-3-24
Halogen Free: Non Corrosive: Smoke Density:	IEC 60332-3-24 IEC 60754-1 IEC 60754-2 IEC 61034-2

### Our End-to-End Expertise. Your End-to-End Solution.



### Characteristics

Tight Buffer	Semi-Tight Buffer	Fiber Count	Diameter (mm)	Weight (kg/km)	Tensile Strength (short term) N	Tensile Strength (permanent) N	Fire Load (kJ/m)
GUMT*02	GUMS*02	1 x 2	5.4	26	800	400	296
GUMT*04	GUMS*04	1 x 4	5.4	26	800	400	296
GUMT*06	GUMS*06	1 x 6	5.9	30	900	450	347
GUMT*08	GUMS*08	1 x 8	5.9	32	900	450	371
GUMT*12	GUMS*12	1 x 12	7.6	45	1000	500	622
GUMT*16	GUMS*16	1 x 16	8.6	53	1000	500	845
GUMT*24	GUMS*24	1 x 24	9.6	74	1200	600	1082
GUMT*36	GUMS*36	3 x 12	19.7	246	5400	2700	2345
GUMT*48	GUMS*48	4 x 12	19.7	286	5400	2700	2970
GUMT*72	GUMS*72	6 x 12	24.6	438	6000	3000	4290

Note: Buffer diameter 0.90  $\pm$  0.05 mm

### **Ordering Information**

Fiber Type/Count	2	4	6	8	12	16	24	36	48	72	Jacket Color
GUMT • Tight Buffer											
62.5/125-0M1	GUMT102	GUMT104	GUMT106	GUMT108	GUMT112	GUMT116	GUMT124	GUMT136	GUMT148	GUMT172	Orange
50/125-0M2	GUMT202	GUMT204	GUMT206	GUMT208	GUMT212	GUMT216	GUMT224	GUMT236	GUMT248	GUMT272	Orange
50/125-0M3	GUMT302	GUMT304	GUMT306	GUMT308	GUMT312	GUMT316	GUMT324	GUMT336	GUMT348	GUMT372	Aqua
50/125-0M3 Flex	GUMTD02	GUMTD04	GUMTD06	GUMTD08	GUMTD12	GUMTD16	GUMTD24	GUMTD36	GUMTD48	GUMTD72	Aqua
50/125-0M4	GUMT602	GUMT604	GUMT606	GUMT608	GUMT612	GUMT616	GUMT624	GUMT636	GUMT648	GUMT672	Erika-Violet (RAL 4003)
50/125-0M4 Flex	GUMTE02	GUMTE04	GUMTE06	GUMTE08	GUMTE12	GUMTE16	GUMTE24	GUMTE36	GUMTE48	GUMTE72	Erika-Violet (RAL 4003)
9/125 ITU G.657A1	GUMTA02	GUMTA04	GUMTA06	GUMTA08	GUMTA12	GUMTA16	GUMTA24	GUMTA36	GUMTA48	GUMTA72	Yellow
9/125 ITU G.657A2	GUMTF02	GUMTF04	GUMTF06	GUMTF08	GUMTF12	GUMTF16	GUMTF24	GUMTF36	GUMTF48	GUMTF72	Yellow
9/125 ITU G.657B3	GUMTI02	GUMTI04	GUMTI06	GUMTI08	GUMTI12	GUMTI16	GUMTI24	GUMTI36	GUMTI48	GUMTI72	Yellow
GUMS • Semi-Tight Buffe	er										
62.5/125-0M1	GUMS102	GUMS104	GUMS106	GUMS108	GUMS112	GUMS116	GUMS124	GUMS136	GUMS148	GUMS172	Orange
50/125-0M2	GUMS202	GUMS204	GUMS206	GUMS208	GUMS212	GUMS216	GUMS224	GUMS236	GUMS248	GUMS272	Orange
50/125-0M3	GUMS302	GUMS304	GUMS306	GUMS308	GUMS312	GUMS316	GUMS324	GUMS336	GUMS348	GUMS372	Aqua
50/125-0M3 Flex	GUMSD02	GUMSD04	GUMSD06	GUMSD08	GUMSD12	GUMSD16	GUMSD24	GUMSD36	GUMSD48	GUMSD72	Aqua
50/125-0M4	GUMS602	GUMS604	GUMS606	GUMS608	GUMS612	GUMS616	GUMS624	GUMS636	GUMS648	GUMS672	Erika-Violet (RAL 4003)
50/125-0M4 Flex	GUMSE02	GUMSE04	GUMSE06	GUMSE08	GUMSE12	GUMSE16	GUMSE24	GUMSE36	GUMSE48	GUMSE72	Erika-Violet (RAL 4003)
9/125 ITU G.657A1	GUMSA02	GUMSA04	GUMSA06	GUMSA08	GUMSA12	GUMSA16	GUMSA24	GUMSA36	GUMSA48	GUMSA72	Yellow
9/125 ITU G.657A2	GUMSF02	GUMSF04	GUMSF06	GUMSF08	GUMSF12	GUMSF16	GUMSF24	GUMSF36	GUMSF48	GUMSF72	Yellow
9/125 ITU G.657B3	GUMSI02	GUMSI04	GUMSI06	GUMSI08	GUMSI12	GUMSI16	GUMSI24	GUMSI36	GUMSI48	GUMSI72	Yellow
GUMT • GUMS											
Std. plywood reel (non-returnable)		336 mm, 4.25 kg	Ø 800 x Weight			000 x 530 m Veight 18.0 k		Ø 1000 x Weight	530 mm, 18.0 kg	Ø 1250 x 688mm, Weight 93.0 kg	-
Std. delivery length	2100 ±	100 m	2100 ±	100 m	2	2100 ± 100 n	n	650 ±	100 m	650 ± 100 m	_

### **Fiber Color Coding**

No.	
1	White
2	Red
3	Blue
4	Yellow

No.	
5	Green
6	Violet
7	Brown
8	Black

No.	
9	Orange
10	Turquoise
11	Pink
12	Grey

No.	
13	White + ring
14	Red + ring
15	Blue + ring
16	Yellow + ring

No.	
17	Green + ring
18	Violet + ring
19	Brown + ring
20	Black + ring

No.	
21	Orange + ring
22	Turquoise + ring
23	Pink + ring
24	Grey + ring



Belden IBDN Structured Cabling Systems • Belden IBDN FiberExpress Certified System Installations

### Performance & Warranties Profile for

### Belden IBDN FiberExpress Certified System Installations

Belden will provide its authorized Certified System Vendors (CSVs), for the benefit of their end users, with both an extended Belden IBDN Component Warranty and a lifetime Application Assurance Program for all Belden IBDN Fiber*Express* Certified Systems installed by the CSV.

The extended Belden IBDN Component Warranty and the lifetime Application Assurance Program are offered to the CSV by Belden, in accordance with the following terms and conditions.

This Warranty and this Assurance Program apply only to Belden IBDN Fiber*Express* Certified Systems installed by CSV acting as an authorized Certified System Vendor (CSV) and in compliance with the CSV Agreement.

A Belden IBDN Fiber*Express* Certified System is a structured cabling system that has been engineered, designed and installed by the CSV acting as an authorized Belden CSV. The engineering, design and installation of the Belden IBDN System must be performed in accordance with all applicable Belden IBDN guidelines, Belden IBDN practices, and other Belden IBDN documentation in effect at the time of installation. Belden IBDN Fiber*Express* System installations that meet these requirements will receive a Certification Registration Number and Certification Plaque or Certificate from Belden and will then be designated as a Belden IBDN Fiber*Express* Certified System, eligible for the extended Belden IBDN Component Warranty and lifetime Application Assurance Program described below.

In order to maintain the validity of the extended Belden IBDN Component Warranty and the lifetime Application Assurance Program, the Belden IBDN Fiber*Express* Certified System must be maintained in accordance with the Belden IBDN User Manual in effect at the time of installation.

### **Extended Belden IBDN Component Warranty:**

Belden warrants that;

i) the Belden IBDN passive components installed in the Belden IBDN Fiber*Express* Certified System are covered by a manufacturer's warranty against defects in material and workmanship for a period of twenty-five (25) years from the date of installation, at the original installation location.

ii) the Belden IBDN Fiber Express Certified System will meet or exceed the requirements specified by:

ANSI/TIA/EIA-568-B.1: Commercial Building Telecommunications Cabling Standard, Part 1: General Requirements

ANSI/TIA/EIA-568-B.3: Commercial Building Telecommunications Cabling Standard, Part 3: Optical Fiber Cabling

ANSI/TIA/EIA-568-B.3-1:Addendum 1 - Additional Transmission Performance Specifications for  $50/125~\mu m$  Optical Fiber Cables

Once an installed Belden IBDN passive component has been deemed defective by Belden, Belden shall repair or replace, at Belden's discretion, the defective component. The repaired or replaced component will be warranted for the balance of the original twenty-five year warranty period, or, ninety (90) days, which ever is longer.

The repair or replacement of a defective component under this warranty includes the reasonable costs of labor required to repair or replace the defective component. The decision of repair or replacement of components, and the selection of labor services to perform the repair or replacement are at the sole discretion of Belden.

### **Application Assurance:**

In addition to the extended Belden IBDN Component Warranty, Belden also provides a lifetime Application Assurance Program for all Belden IBDN Fiber*Express* Certified Systems.

Belden lifetime Application Assurance Program warrants that the Belden IBDN Fiber*Express* Certified System, maintained in accordance with the Belden IBDN User Guide in effect and provided at the time of installation, will be capable of supporting all industry standard Applications during its entire installation life at its original installation location.

Industry standard Applications include;

i) all Applications identified in the current (at time of installation) Belden IBDN documentation, and;

ii) any commercially available Applications introduced at a future date that are designed to operate over ANSI/TIA/EIA-568-B.3 and ANSI/TIA/EIA-568-B.3-1 compliant optical fiber transmission channels.

In the event that the Belden IBDN Fiber*Express* Certified System is unable to support an existing or future industry standard Application as defined above, and such failure can be attributed to a deficiency in the Belden IBDN System, Belden will provide at its expense, reasonable expertise, Belden IBDN materials and labor as required to remedy the problem and/or resolve the claim. The decision of repair or replacement of materials, and the selection of labor services to perform the remedial services are at the sole discretion of Belden.

### Limitations

Belden will not be liable for, nor pay for, any loss of use of the Belden IBDN System or products; costs of substitute goods, facilities or services; or for any other economic losses or incidental, consequential or exemplary damages.

This Extended Product Warranty and Application Assurance for the Belden IBDN Certified System does not cover any deficiencies in the System which result from failure to comply with Belden design guidelines and installation procedures.

Belden shall not be liable for damages or defects resulting from circumstances beyond its control, including but not limited to, improper installation, misuse, alteration, unauthorized repair, damages in transit, fire, floods and acts of God.

Repair or replacement of the Belden IBDN Certified System by Belden is your exclusive remedy.

This is the only warranty on the Belden IBDN Fiber Express Certified System. There are no other warranties, express or implied, made by Belden.





### Belden IBDN Structured Cabling Systems • Belden IBDN FiberExpress Certified System Installations

### Belden IBDN FiberExpress Cabling Solution

In addition to the extended Belden IBDN Component Warranty, the lifetime Application Assurance Program and full compliance with ANSI/TIA/EIA-568-B Standards, Belden IBDN Fiber \textit{Express} Certified Systems that conform with the Belden IBDN Fiber Express Certified System channel configuration shown below are guaranteed to provide the following optical performance

characteristics for the duration of their installed lifetime at the original site of installation. All conditions regarding original design, installation and maintenance for Belden IBDN FiberExpress Certified Systems must be met in order to validate these optical performance characteristics.

Belden IBDN Fiber <i>Express</i> System		Max. Channe (2 mated pair co	l Attenuation nnector topology)	Max. Supportable Distance		
		850 nm	1300 nm	850 nm	1300 nm	
FiberExpress 300(1)	62.5 μm multimode	3.2 dB	4.0 dB	300 m (985 ft)	550 m (1805 ft)	
FiberExpress 600 (1)	50 μm multimode	3.9 dB	3.5 dB	600 m (1970 ft)	600 m (1970 ft)	
FiberExpress 2000 (2)	50 μm multimode	2.6 dB	_	300 m (985 ft)	_	
Singlemode <sup>(3)</sup>	Loose tube optical fiber cable	_	4.7 dB	_	5000 m (16,405 ft)	

### Belden IBDN FiberExpress System Channel Backbone Configuration



<sup>\* 2</sup> mated pair connector channel topology

### Belden IBDN FiberExpress System Channel Centralized / Horizontal Configuration



<sup>\* 2</sup> mated pair connector channel topology

Belden IBDN		Fiber Channel Topology					
FiberExpress System Matrix	Fiber-to-the-Desk (FTTD) & Centralized Fiber	Fiber Backbone (In-Building)	Fiber Backbone (Campus)	FiberExpress Pre-terminated Solutions*			
FiberExpress Cables							
Breakout & Distribution Cable Series: MM & SM	/	/					
Interconnect Cable Series: MM & SM	/						
Loose Tube (Campus) Cable Series: MM & SM, Composite MM/SM		/	/				
FiberExpress Ribbon Cable Series: MM & SM	/	/	/	/			
Cross-Connect Hardware in the Telecommunications Room							
FiberExpress Manager with FiberExpress Manager Connector Modules: MM & SM	/	/	/	1			
FiberExpress Rack Mount Patch Panel with Universal Adapter Strips: MM & SM	/	/	/				
FiberExpress Wall Mount Patch Panel with Universal Adapter Strips: MM & SM	/	/	/				
FiberExpress Bar: MM & SM	/	/	/	/			
Patch Cords in the Telecommunications Room and at the Work Are	ea						
FiberExpress Patch Cords: MM & SM	/	✓	/	1			
Outlets at the Work Area							
MDVO Multimedia Outlets with MDVO Multimedia Modules	/						
MediaFlex Outlets with MediaFlex Inserts	/						
FiberExpress Bar: MM & SM (as MUTOA)	<b>✓</b>			1			
Fiber Connectivity							
Optimax Connectors: MM & SM	/	/	/				
Epoxy Field Mountable Connectors: MM & SM	1	/	1				
Fiber Pigtails: MM & SM		<b>/</b>	<b>/</b>				

SM = Singlemode



<sup>1)</sup> Budget and length limitations shown are for 1 Gb/s applications including 1000Base-XX and 1000Base-LX Gigabit Elbernet. Maximum channel attenuation and maximum channel length limitations for other applications are specified in the Belden IBDN Optical Fiber Design in effect at the time of installation.

2) Budget and length limitations shown are for 10 Gb/s applications including 10Base-S Elbernet. If 10GBase-LX4 is used, the maximum channel attenuation is 2.0 dB and the maximum channel length is 300 m (985 ft). Maximum channel attenuation and maximum channel length limitations for other applications are specified in the Belden IBDN Optical Fiber besign in effect at the time of installation.

3) Singlemode tight buffer optical fiber cable is available; Budget and length limitations shown are for 1 Gb/s including 1000Base-LX Gigabit Elbernet. Maximum channel attenuation and maximum channel length limitations for other applications are specified in the Belden IBDN Optical Fiber Design Guide in effect at the time of installation.

FiberExpress Pre-terminated solutions provide simple-to-install, high performance fiber channels through custom length, high precision factory terminated cables and matching optical connectivity components.



### **GLOBAL LOCATIONS**

For more information, please visit us at:



### Be certain you stay in touch.

### **EUROPE/MIDDLE EAST/AFRICA**

Phone: +49-7127-14-0 venlo.salesinfo@belden.com

Phone: +33-472-109-990 lyon.salesinfo@belden.com

Phone: +39-039-5965-250 info.milano@belden.com

### Russia

Phone: +7-495-787-06-55 info@belden.ru

Phone: +34-91-746-17-30 madrid.salesinfo@belden.com

### Sweden

Phone: +46-40-699-88-60 venlo.salesinfo@belden.com

### The Netherlands

Phone: +31-773-878-555 venlo.salesinfo@belden.com

### **United Arab Emirates**

Phone: +971-4-391-0490 dubai.salesinfo@belden.com

### **United Kingdom**

Phone: +44-161-49837-49 manchester.salesinfo@belden.com

### **AMERICAS**

Phone: +1-800-BELDEN1 (1-800-235-3361)

### **ASIA/PACIFIC**

Phone: +65-6879-9800

Phone: +86-21-5445-2388 apac.ecsmarketing@belden.com apac.ecsmarketing@belden.com